

QUARTERLY INDUSTRY UPDATE | FIRST QUARTER 2015



Contents

Market Overview	2
Stock Performance	3
Industry Developments	4
Selected M&A Transactions	5
Valuation Metrics by Sector	13

About SOLIC

SOLIC Capital Advisors, LLC ("SCA") is a leading specialty investment bank providing merger & acquisition, restructuring, capital placement and valuation advisory services companies. lenders, institutional investors, the legal community and other creditor constituencies. SCA is a subsidiary of SOLIC Holdings, LLC which includes: SOLIC Capital Advisors (financial advisory), SOLIC Capital Partners (principal investing), SOLIC Capital, LLC (FINRA registered Broker/Dealer), and SOLIC Capital Management (asset management services).

The SCA Business Services Index significantly outperformed the broader markets in Q1 2015, increasing by 10.2% compared to an increase of 0.5% for the S&P 500. While virtually all subsectors of the SCA Business Services Index outperformed the broader market, the SCA Professional Staffing sector (+14.8%), the SCA HR Services sector (+16.7%) and the SCA IT Consulting sector (+9.8%), each exhibited significant appreciation due to investor expectations for accelerating economic growth in the U.S., a tightening labor supply (particularly among skilled professionals), and increased IT spending driven by corporate demand for productivity gains.

After a soft Q4 2014, M&A activity in the Business Services sector picked up substantially in Q1 2015 with a healthy breadth of middle market transactions across all subsectors. While a number of high profile strategic transactions were announced, the quarter was most notable for the significant number of private equity transactions that occurred. After being limited by strategic valuations in recent quarters, private equity firms appeared to return in full force. Notable merger and acquisition transactions during the quarter included:

- Select Staffing announced the acquisition of Employbridge. The combined company will have approximately \$3 billion in combined revenue, serve nearly 20,000 customers and have more than 490 branch and on-site locations across North America. Morgan Stanley Global Private Equity and Constitution Capital will liquidate their stakes in Employbridge. Anchorage Capital and Blue Mountain Capital will remain majority owners of Select Staffing.
- Stone Point Capital LLC agreed to acquire Situs, a staffing provider serving
 the commercial real estate industry with direct hire recruitment and ondemand and project-based staffing and recruitment process management.
 Stone Point is acquiring the company from Ranieri Partners and WL Ross &
 Co.
- Exl Service.com, LLC entered into an agreement to acquire RPM Data Solutions, a provider of database marketing services for the insurance industry, for \$74 million.
- RLJ Equity Partners, LLC acquired Phase One Consulting Group, Inc., a provider of IT strategy, architecture, engineering, and cyber solutions.
- The CapStreet Group, LLC acquired Keais Records Service, Inc., a provider of records retrieval services to law firms and insurance companies in the U.S.
- SRA International, Inc. acquired the Government Services business of Qbase LLC, a provider of IT support solutions and professional services.

We welcome your comments and hope that you find our *SOLIConnect* report informative.

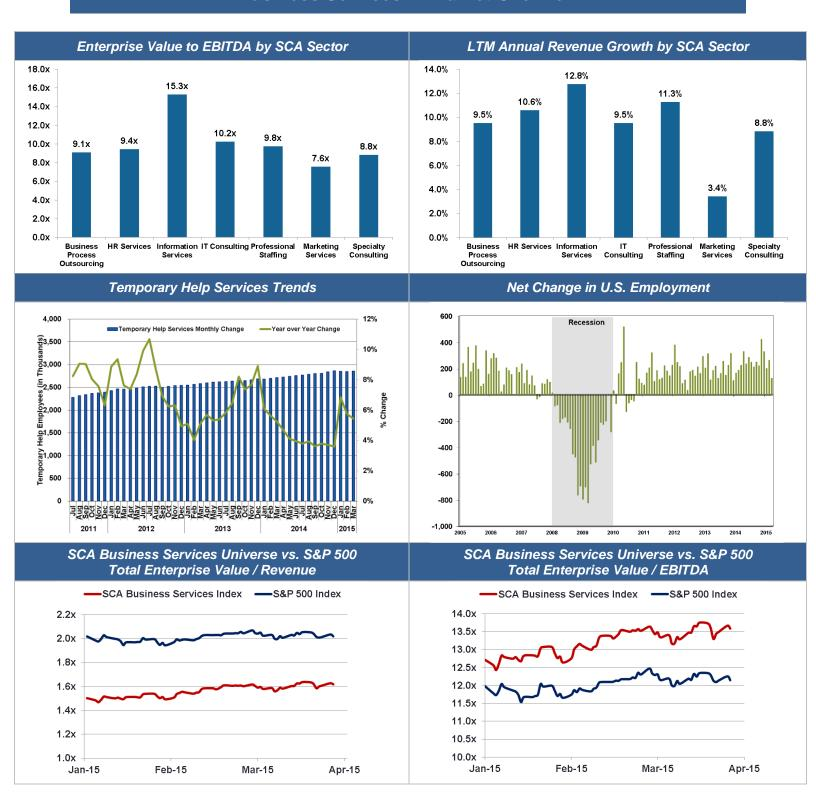
Gregory Hagood Senior Managing Director ghagood@soliccapital.com

Edward R. Casas Senior Managing Director ecasas@soliccapital.com



QUARTERLY INDUSTRY UPDATE | FIRST QUARTER 2015

Business Services *: Market Overview

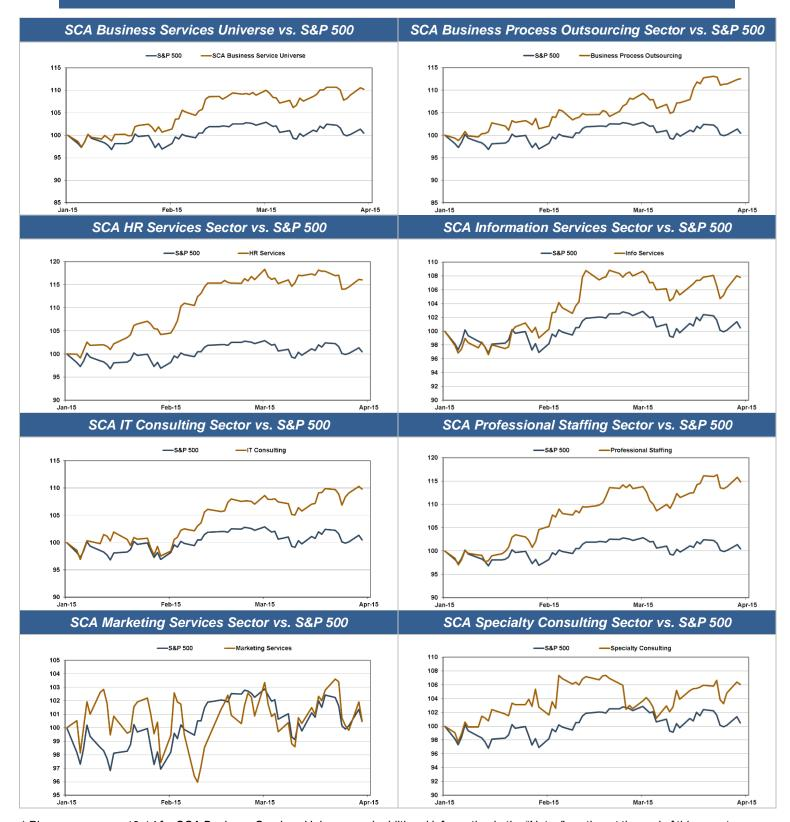


^{*} Please see pages 13-14 for SCA Business Services Universe and additional information in the "Notes" section at the end of this report



QUARTERLY INDUSTRY UPDATE | FIRST QUARTER 2015

Business Services *: Stock Performance



^{*} Please see pages 13-14 for SCA Business Services Universe and additional information in the "Notes" section at the end of this report



QUARTERLY INDUSTRY UPDATE | FIRST QUARTER 2015

Business Services: Notable Industry Developments

Industry Development

The Bureau of Labor Statistics reported that the unemployment rate held at 5.5% in March 2015. The number of unemployed persons changed nominally to 8.6 million. Over the last twelve months, the unemployment rate and the number of unemployed persons were down by 1.1 percentage points and 1.8 million, respectively.

Total nonfarm payroll employment, as reported by the Bureau of Labor Statistics rose by 126,000 in March compared with an average monthly gain of 259,000 over the prior 12 months. Among the unemployed, the number of new entrants decreased by 157,000 in March and is down by 342,000 over the year. Employment in professional and business services trended up by 40,000 in March. Job growth in the first quarter of 2015 averaged 34,000 per month in this industry, below the average monthly gain of 59,000 in 2014.

The percentage of temporary workers to total workers, called the "temporary penetration rate," is commonly used as a metric to track the staffing sector. Based on the latest Bureau of Labor Statistics release, the U.S. added 11,400 temporary positions in March, and the penetration rate held steady at the record-setting rate of 2.13%. Temporary jobs grew 5.3% year-over-year in March 2015, up from the 5.2% observed last year.

A new report from the National Federation of Independent Business (NFIB) states that March's Optimism Index fell 2.8 points to 95.2 the lowest reading since June of 2014. All 10 Index components declined, contributing to the 31 point decline in net positive responses. Consumer spending has not shown strength and the saving rate has increased. This does not indicate a recession scenario overall, however, there is no significant growth energy in the economy.

According to the ADP *National Employment Report*, private sector employment increased by 189,000 jobs from February to March on a seasonally adjusted basis, the first time in the last 12 months with employment gains below 200,000. Goods-producing employment rose by only 5,000 jobs in March, down from 22,000 jobs gained in February. The construction industry added 17,000 jobs, down from 28,000 last month. Meanwhile, manufacturing lost 1,000 jobs in March, after adding 2,000 in February. Service-providing employment rose by 184,000 jobs in March, down from 192,000 in February. Professional/business services contributed 40,000 jobs in March, up from February's 34,000. Expansion in trade/transportation/utilities grew by 25,000, a decline from February's 32,000. The 16,000 new jobs added in financial activities is a drop from last month's 19,000.

The Standard and Poor's Information Technology Index increased 2.3% during the first quarter of 2015, versus a 0.8% increase in the S&P 500 Index. The Standard and Poor's Information Technology Index has significantly outperformed the S&P 500 Composite posting a 18.6% increase over the last twelve months, versus a 10.7% gain in the S&P 500 Composite.



Sector

IT Services

Target

Options I/O, Inc.

Transaction

3/31/2015

3/18/2015

IT Services

McKinley

Consulting Inc.

Date

Business Services

QUARTERLY INDUSTRY UPDATE | FIRST QUARTER 2015

Enterprise

Value /

Revenue

N/A

Enterprise

Value /

EBITDA

N/A

Enterprise

Value

(\$ in millions)

N/A

N/A

N/A

Business Services: Selected M&A Transactions

Dualspark Partners LLC

Buyer

			der of Options I/O will join DualSpe and consulting company.	oark as Vice Presid	ent of Sales ar	nd			
3/31/2015	IT Services	Qbase LLC, Government Services Business	SRA International, Inc.	N/A	N/A	N/A			
2015. SRA w	ill retain the 230 nev	asset purchase agreemer w employees as part of the utions and professional se	nt to acquire the Government Ser e agreement. SRA International, rvices.	vices business of C Inc. Qbase LLC, G	base LLC on lovernment Se	March 30, rvices			
3/24/2015	IT Services	Ovation Technical Services, Inc.	Tech Help	N/A	N/A	N/A			
	Tech Help acquired Ovation Technical Services, Inc. which provides IT consulting services. The company was founded in 2006 and is based in Bellingham, Washington.								
3/23/2015	Marketing Services	SwellPath, Inc.	6D Global Technologies, Inc. (NasdaqCM:SIXD)	\$5.6	N/A	N/A			
		sdaqCM:SIXD) acquired S Dregon. The company offe	SwellPath, Inc. for \$5.6 million on rs analytics solutions.	March 20, 2015. S	SwellPath, Inc.	operates			
3/19/2015	Marketing Services	AllOver Media, Inc.	Audax Group, Inc.	N/A	N/A	N/A			
	Inc. along with mar lutions in the U.S. a		a, Inc. acquired AllOver Media, Ir	nc. AllOver Media,	Inc. provides o	out-of-home			
3/18/2015	IT Services	Ponte Technologies, LLC	The KEYW Holding Corporation (NasdaqGS:KEYW)	N/A	N/A	N/A			
			ed Ponte Technologies, LLC on less strategies, and deploys advance			gies, LLC			
3/18/2015	IT Services	Milestone Intelligence Group, Inc.	The KEYW Holding Corporation (NasdaqGS:KEYW)	N/A	N/A	N/A			
	The KEYW Holding Corporation (NasdaqGS:KEYW) acquired Milestone Intelligence Group, Inc. on January 16, 2015. Milestone Intelligence Group, Inc. provides cyberspace security, software engineering, system engineering, and test and evaluation services.								
3/18/2015	IT Services	Redkite, LLC	LiquidHub, Inc.	N/A	N/A	N/A			
	c. acquired Redkite, the U.S. and interna		des cloud consulting services and	Salesforce solutio	ns to Fortune s	500			

Versique, Inc.

Versique Search & Consulting acquired McKinley Consulting. McKinley Consulting Inc. offers IT and business consulting services.

N/A



QUARTERLY INDUSTRY UPDATE | FIRST QUARTER 2015

Business Services: Selected M&A Transactions (cont.)

				Enterprise	Enterprise	Enterprise
Transaction				Value	Value /	Value /
Date	Sector	Target	Buyer	(\$ in millions)	Revenue	EBITDA
3/16/2015	Marketing Services	3Q Digital Inc.	Harte-Hanks Inc. (NYSE:HHS)	N/A	N/A	N/A
creation, optim		buying services; SEO ser	Digital, LLC provides digital man vices; SEM for Google, Bing, ar			
3/16/2015	Marketing Services	Triton Media Group, LLC	Vector Capital	N/A	N/A	N/A
Vector Capital	acquired Triton Me	edia Group, LLC. Triton M	edia Group, LLC offers strategio	c marketing services	s to the media	industry.
3/16/2015	IT Services	En Pointe Technologies Sales Inc.	PCM, Inc. (NasdaqGM:PCMI)	\$15.0	0.04x	N/A
Technologies,	Inc. for \$15 million	in cash on March 13, 201	acquire the assets of En Pointe 5. En Pointe Technologies Sale tions, and offers value-added se	s Inc. provides infor		
3/16/2015	IT Services	CompuCom Systems, Inc.	Software ONE, Inc.	N/A	N/A	N/A
			March 13, 2015. CompuCom Syvices to Fortune 1000 companie		s end-user ena	ablement,
3/13/2015	IT Services	Teklogic, Inc.	TOMAR Computer Integration, Inc.	N/A	N/A	N/A
360IT Partners	acquired Teklogic	from Justin Carter on Mai	rch 1, 2015. Teklogic, Inc. offers	s information techno	logy consulting	g services.
3/12/2015	IT Services	Expicient Inc.	Publicis Groupe SA (ENXTPA:PUB)	N/A	N/A	N/A
	e SA (ENXTPA:PL order managemen		Expicient Inc. develops and de	eploys omni-channe	el software prod	ducts and
3/10/2015	IT Services	Wood Mackenzie	Verisk Analytics, Inc. (Nasdaq:VRSK)	\$2,800.0	N/A	N/A
	ackenzie sharehold		tics provider, will acquire Wood a global leader in commercial int			
3/4/2015	ВРО	Superior Mailing Solutions, LLC	United Mail, LLC	N/A	N/A	N/A
		or Mailing Solutions, LLC. small corporations and no	Superior Mailing Solutions, LLon-profits.	C operates a letters	hop that provid	des mail
3/3/2015	Consulting Services	Model Consulting, Inc.	CBIZ, Inc. (NYSE:CBZ)	N/A	N/A	N/A

CBIZ, Inc. (NYSE:CBZ) acquired Model Consulting, Inc. Model Consulting, Inc. is an employee benefits consulting and brokerage firm.



QUARTERLY INDUSTRY UPDATE | FIRST QUARTER 2015

Business Services: Selected M&A Transactions (cont.)

Transaction Date	Sector	Torget	Buyer	Enterprise Value (\$ in millions)	Enterprise Value / Revenue	Enterprise Value / EBITDA
3/3/2015	Consulting Services	Target TGR Industrial Services	Merit Capital Partners; 24/6 Capital Partners	N/A	N/A	N/A
	ne Fund V, L.P., fu		rs and 24/6 Capital Partners acquervices provides non-destructive			
3/2/2015	Payroll Services	Payroll 1, Inc.	Heartland Payment Systems, Inc. (NYSE:HPY)	N/A	N/A	N/A
Heartland Pay for employers		. (NYSE:HPY) acquired P	ayroll 1, Inc. Payroll 1, Inc. provi	des payroll proces	sing and tax fil	ing services
2/27/2015	Professional Staffing	Donovan & Watkins staffing operations			N/A	N/A
			ffing firm, acquired the Donovan and administrative/clerical staffing.		of the Willis G	roup.
2/27/2015	Professional Staffing	Corporate Resource Development Inc.	Noor Staffing Group LLC	N/A	N/A	
	elopment is compr		ate Resource Services' Corporations targeting IT, graphic design,			
2/24/2015	Marketing Services	RPM Data Solutions, LLC and RPM Direct LLC	Exl Service.com, LLC	\$74.2	N/A	N/A
			e RPM Data Solutions, LLC and Fervices for the insurance industry		r \$74.2 million	on February
2/20/2015	Marketing Services	Rosetta Marketing Group, LLC	Razorfish Health	N/A	N/A	N/A
	Ithware acquired H		Rosetta Marketing Group, LLC. F	Rosetta Marketing	Group, LLC off	ers
2/20/2015	Payroll Services	Abikay Business Solutions, LLC	The First Colebrook Bank	N/A	N/A	N/A
	brook Bank acquires in New Hampshi		ons LLC on February 3, 2015. Ab	oikay Business Sol	utions, LLC pro	ovides
2/18/2015	Consulting Services	Corporate Portfolio Analytics, Inc.	Colliers International Property Consultants, Inc.	N/A	N/A	N/A
Inc. provides of	commercial real est		e assets of Corporate Portfolio A eal estate occupiers, financial cor			

Billups, Inc. acquired Generation Outdoor, Inc. Generation Outdoor, Inc. operates as an out-of-home media specialist agency company.

Billups, Inc.

MU DAI LLC

N/A

N/A

N/A

N/A

Deft Strategy LLC

Generation

Outdoor, Inc.

MU/DAI acquired Deft Strategy LLC. Deft Strategy LLC provides solutions for complex business problems.

2/18/2015

2/17/2015

Consulting Services

Marketing

Services

N/A

N/A



Services

Business Services

QUARTERLY INDUSTRY UPDATE | FIRST QUARTER 2015

Business Services: Selected M&A Transactions (cont.)

Transaction Date	Sector	Target	Buyer	Enterprise Value (\$ in millions)	Enterprise Value / Revenue	Enterprise Value / EBITDA
2/12/2015	IT Services	Stryve Advisors, LLC	Tectonic LLC	N/A	N/A	N/A
Tectonic acqui	ired Stryve Adviso	ors on February 5, 2015. S	tryve Advisors, LLC offers IT stra	ategy consulting se	rvices.	
2/12/2015	Consulting Services	MCM	AssuredPartners, Inc.	N/A	N/A	N/A
			consulting and insurance broker insurance advisory, and property			uses on
2/11/2015	Consulting Services	Stratus Consulting, Inc.	Abt Associates Inc.	N/A	N/A	N/A
Abt Associates	s Inc. acquired Str	ratus Consulting, Inc. Strate	us Consulting, Inc. provides envi	ronmental researcl	n and consultin	g services.
2/11/2015	Consulting Services	Clinovations, LLC	The Advisory Board Company (NasdaqGS:ABCO)	N/A	N/A	N/A
The Advisory I consulting ser		NasdaqGS:ABCO) acquired	d Clinovations. Clinovations, LLC	C offers healthcare	and managem	nent
2/10/2015	IT Services	Keais Records Service, Inc.	The CapStreet Group, LLC	N/A	N/A	N/A
			senior management team of Kea records retrieval services to law			
2/9/2015	Consulting Services	National Inspection & Consultants, LLC	The Edgewater Funds; JZ Capital Partners Limited (LSE:JZCP)	N/A	N/A	N/A
		E:JZCP) along with The Ede provides quality inspection a	gewater Funds acquired Nationa	I Inspection & Con	sultants, LLC.	National
2/9/2015	Consulting Services	C&R Compliance, LLC	CrossBridge Compliance	N/A	N/A	N/A
	Compliance acquir	_ _ _ _	n January, 2015. C&R Compliar inesses.	nce, LLC provides	industrial safet	y
2/5/2015	Consulting	Cardinal Risk Management Alternatives, Inc.	Charles Taylor Risk Consulting	N/A	N/A	N/A
		acquired Cardinal Risk Mar	nagement Alternatives, Inc. Card nd managing business risks.	linal Risk Manager	nent Alternativ	es, Inc., a
2/4/2015	Marketing Services	PS Communications Inc.	InVision Communications, Inc.	N/A	N/A	N/A
	nunications, Inc. a		ns. PS Communications Inc. dev	velops and produce	es strategic	
2/2/2015	Marketing	RevoApps LLC	Monotype Imaging Holdings	\$28.5	N/A	N/A

Inc. (NasdaqGS:TYPE)

Monotype Imaging Holdings Inc. (NasdaqGS:TYPE) acquired RevoApps LLC from Actinic Ventures LLC and others for \$28.5 million on January 30, 2015. RevoApps LLC offers mobile advertising solutions.



QUARTERLY INDUSTRY UPDATE | FIRST QUARTER 2015

Business Services: Selected M&A Transactions (cont.)

Transaction				Enterprise Value	Enterprise Value /	Enterprise Value /
Date	Sector	Target	Buyer	(\$ in millions)	Revenue	EBITDA
2/2/2015	Marketing Services	Premier Event Technology	Entertainment Technology Partners, LLC	N/A	N/A	N/A

Entertainment Technology Partners, LLC acquired Premier Creative Group on December 31, 2014. Premier Event Technology operates as a turnkey event support company that provides scenic design, lighting, audio, and video services for special events.

1/29/2015 BPO Library Systems & Argosy Capital N/A N/A Services, LLC

Argosy Investment Partners V, L.P. and Argosy Investment Partners IV, L.P. managed by Argosy Capital acquired a majority stake in Library Systems & Services, LLC on January 26, 2015. Library Systems & Services, LLC provides library operation services and solutions to public and government libraries in the U.S.

1/27/2015 Consulting Studer Holdings, Huron Consulting Group Inc. \$325.0 4.4x 12.7x Services Inc. (NasdagGS:HURN)

Huron Consulting Group Inc. (NasdaqGS:HURN) entered into an agreement to acquire Studer Holdings, Inc. from JMI Equity Fund VII, L.P., managed by JMI Equity and others for approximately \$330 million on January 26, 2015. Studer Holdings, Inc. operates in the healthcare and education consulting, coaching, and publishing industry.

1/21/2015 Marketing Kosei, Inc. Pinterest, Inc. N/A N/A N/A Services

Pinterest, Inc. acquired Kosei from The Hive. Kosei, Inc. develops personalized advertisements. The company works with online and mobile partners to build advertisements and obtain data for users who visit their website or mobile applications, and with publishers to display personalized advertisements.

1/20/2015 Marketing Fairway Outdoor GTCR, LLC; Adams Outdoor \$575.0 N/A N/A Services Advertising, LLC Advertising, Inc.

Adams Outdoor Advertising, Inc. along with GTCR Fund XI LP of GTCR, LLC acquired Fairway Outdoor Advertising, LLC from Acon Investments, LLC and MidOcean Partners III, L.P. managed by MidOcean Partners for approximately \$580 million on January 16, 2015. Fairway Outdoor Advertising, LLC provides outdoor advertising products and services.

1/19/2015 Professional VISTA Staffing Envision Healthcare \$123 N/A N/A Staffing Solutions Holdings, Inc.

Envision Healthcare Holdings, Inc. (NYSE: EVHC) announced that it has entered into an agreement to acquire VISTA Staffing Solutions from On Assignment, Inc. (NYSE: ASGN). The deal is expected to add approximately \$135 million in annual net revenues. VISTA Staffing Solutions is a leading provider of locum tenens staffing and permanent placement services for physicians, nurse practitioners and physician assistants.

1/14/2015 IT Services Xact Data Discovery Clearview Capital, LLC N/A N/A N/A

Clearview Capital Fund III LP fund of Clearview Capital, LLC along with the management of Xact Data Discovery acquired a majority stake in Xact Data Discovery.

1/14/2015 Consulting Environmental & BSI Group America Inc. N/A N/A N/A Services Occupational Risk

Management, Inc.

BSI Group America Inc. acquired Environmental & Occupational Risk Management, Inc. Environmental & Occupational Risk Management, Inc. develops and implements environmental, health, and safety (EHS) management and technical consulting solutions in the U.S.



Inc. offers technology implementation services.

Business Services

QUARTERLY INDUSTRY UPDATE | FIRST QUARTER 2015

Business Services: Selected M&A Transactions (cont.)

Transaction				Enterprise Value	Enterprise Value /	Enterprise Value /			
Date	Sector	Target	Buyer	(\$ in millions)	Revenue	EBITDA			
1/12/2015	Marketing Services	CrushAds, LLC	tracsion, Inc.	N/A	N/A	N/A			
company. It of	fers services in the zation, media buyin	areas of strategic plannir	c. on January 1, 2015. CrushAds ng, creative development, site op nt, and social media aspects, as v	timization, retentior	and acquisition	on, search			
1/12/2015	IT Services	Foster Consulting Group, Inc.	enChoice, Inc.	N/A	N/A	N/A			
	enChoice, Inc. acquired Foster Consulting Group, Inc. from Ken Foster. Foster Consulting Group, Inc. offers consulting, design, integration and data extraction services for large, MVS-based ERM systems and also develops related software products.								
1/12/2015	IT Services	Phase One Consulting Group, Inc.	RLJ Equity Partners, LLC	N/A	N/A	N/A			
organizational	RLJ Equity Partners, LLC acquired Phase One Consulting Group, Inc. Phase One Consulting Group, Inc. provides IT strategy, organizational transformation, process and business analysis, investment management, solution architecture, solution engineering, agile development, and cyber security solutions.								
1/9/2015	Marketing Services	Crossboard Mobile	Flatiron Media LLC	N/A	N/A	N/A			
Talus Holding	s, Tribeca Venture		Atlantic Venture Fund III, L.P. of holders. Crossboard Mobile provustomers.						
1/9/2015	IT Services	Innovative IT, Inc.	TekTegrity, Inc.	N/A	N/A	N/A			
TekTegrity, In	c. acquired Innovat	tive IT, Inc. Innovative IT,	Inc. provides technology solution	ns and services.					
1/9/2015	Consulting Services	Cagney Research Group Inc.	Keefe, Bruyette, & Woods, Inc., Investment Arm	N/A	N/A	N/A			
		nvestment Arm acquired (rmation services to the ins	Cagney Research Group Inc. on surance industry.	January 6, 2015.(Cagney Resea	rch Group			
1/8/2015	Information Services	Dun & Bradstreet NetProspex	Dun & Bradstreet Corp. (NYSE:DNB)	\$125.0	N/A	N/A			
Equity Partner	s LLC, Spring Lake		x, Inc. from Edison Partners, Eas d and others for approximately \$ ement solutions.						
1/8/2015	IT Services	GoEngineer, Inc., Implementation Services Business	Kalypso LP	N/A	N/A	N/A			
	equired the implement	entation services business	s from GoEngineer, Inc. Impleme	entation Services B	usiness of Gol	Engineer,			



businesses, franchises, and global enterprises.

Professional

Staffing

management strategies in the U.S.

EmployBridge

Holding Company

1/5/2015

Business Services

QUARTERLY INDUSTRY UPDATE | FIRST QUARTER 2015

Business Services: Selected M&A Transactions (cont.)

Transaction	Sector	Toward	Burer	Enterprise Value	Enterprise Value /	Enterprise Value / EBITDA			
Date 1/8/2015	IT Services	Target Sage Computer Associates, Inc.	Buyer ADNET Technologies, Inc.	(\$ in millions) N/A	Revenue N/A	N/A			
ADNET Techr	nologies, Inc. acquir	red Sage Computer Assoc	siates, Inc.						
1/8/2015	IT Services	Schoolyard, Inc.	inRESONANCE, Inc.	N/A	N/A	N/A			
		choolyard, Inc. on January es an open source system	7, 2015. Schoolyard, Inc. engag	es in building and	developing we	ebsites for			
1/7/2015	Information Services	Detectent, Inc.	Silver Spring Networks, Inc. (NYSE:SSNI)	\$12.0	N/A	N/A			
	Silver Spring Networks, Inc. (NYSE:SSNI) agreed to acquire Detectent, Inc. for \$12 million in cash. Detectent, Inc. provides SaaS-based analytical software solutions for advanced metering infrastructure and utility grid operations.								
1/7/2015	ВРО	West At Home, LLC	Alorica Inc.	\$3.0	N/A	N/A			
		rchase agreement to acq LC provides outsourced c	uire West At Home, LLC from We all center solutions.	st Corporation (Na	asdaqGS:WST	C) for \$3			
1/7/2015	ВРО	West Direct II, Inc.	Alorica Inc.	\$20.7	N/A	N/A			
million in cash			uire West Direct II, Inc. from West cusing on fitness equipment, pers						
1/7/2015	Consulting Services	The ReAlignment Group, Ltd.	Umstot Project and Facilities Solutions, LLC	N/A	N/A	N/A			
		utions, LLC acquired The For the construction industry	ReAlignment Group, Ltd The Re \prime .	eAlignment Group	, Ltd. provides	facilitation,			
1/7/2015	Consulting Services	Bridge Strategy Group LLC	Houlihan Lokey, Inc.	N/A	N/A	N/A			
			e Strategy Group LLC. Bridge Straketing management, and oper						
1/5/2015	Marketing Services	Distribion And Vertical Nerve And Marketing FX	A. H. Belo Corporation (NYSE:AHC)	\$15.3	N/A	N/A			
acquired a ma Marketing FX	jority stake in Distri represents the com	bion and Vertical Nerve and bined operations of Distrib	ement team of Distribion, Vertical nd Marketing FX for \$15.3 million. Dion, Inc., Vertical Nerve, Inc., and ulti-channel distributed marketing	. Distribion and V d Marketing FX, In	ertical Nerve a c. in their sale	nd to A. H.			

Eastern Staffing, LLC

Eastern Staffing, LLC signed an agreement to acquire EmployBridge Holding Company from Constitution Capital Partners, LLC and Morgan Stanley Private Equity. EmployBridge Holding Company provides industry-specific staffing solutions and workforce

N/A

N/A

N/A



QUARTERLY INDUSTRY UPDATE | FIRST QUARTER 2015

Business Services: Selected M&A Transactions (cont.)

Transaction Date	Sector	Target	Buyer	Enterprise Value (\$ in millions)	Enterprise Value / Revenue	Enterprise Value / EBITDA		
1/5/2015	Consulting Services	Karnes Research Company	Xceligent, Inc.	Ž. ,		N/A		
Xceligent, Inc. acquired a controlling stake in Karnes Research Co. Karnes Research Company operates as a commercial real estate research and analysis company.								
1/2/2015	Consulting Services	Banc Compliance Group, Inc.	BCG Consulting, LLC	\$0.2	N/A	N/A		

BCG Consulting, LLC entered into an asset purchase and sale agreement to acquire substantially all of assets of Banc Compliance Group, Inc. from Franklin Financial Network, Inc. (OTCPK:FRFN) for \$0.16 million on December 31, 2014. Banc Compliance Group, Inc. provides risk-based banking compliance consulting services.

1/2/2015	Consulting	Professional	Montrose Environmental	N/A	N/A	N/A
	Services	Environmental	Group, Inc.			
		Services, Inc.				

Montrose Environmental Group, Inc. acquired Professional Environmental Services, Inc. Professional Environmental Services, Inc. operates as an environmental engineering and consulting company that provides air quality services.



QUARTERLY INDUSTRY UPDATE | FIRST QUARTER 2015

Business Services *: Valuation Metrics by Sector

		Stock	52 - W	look	% of 52	Market Cap	Enterprise Value	Ente	rprise V LTM	alue to:	
Ticker	Company Name	Price	High	Low	Week High	(\$ mm)	(\$ mm)		EBITDA		P/E
TICKET	John parry Harrie	11100	riigii	LOW	Weekingii	(ψ ιιιιιι)	(Ψ ιιι ιιι)	Gales	LDITOR	LDITUA	175
Business Pro	cess Outsourcing										
CVG	Convergys Corporation	22.87	24.26	17.36	94.3%	2,272.2	2,436.2	0.9x	6.8x	6.2x	20.8x
EXLS	ExIservice Holdings, Inc.	37.20	39.36	24.20	94.5%	1,234.5	1,097.8	2.2x	17.7x	10.3x	38.8x
G	Genpact Limited	23.25	23.82	15.70	97.6%	5,116.7	5,445.9	2.4x	14.8x	13.7x	27.4x
IRM	Iron Mountain Inc.	36.48	41.53	25.95	87.8%	7,663.4	12,214.6	3.9x	13.3x	13.1x	22.0x
PRGX	PRGX Global, Inc.	4.02	6.90	3.84	58.3%	104.7	79.0	0.5x	10.6x	4.0x	NM
PRSC	Providence Service Corp.	53.12	53.60	28.07	99.1%	844.7	1,259.6	0.9x	17.2x	9.5x	39.3x
SRT	StarTek, Inc.	7.53	10.12	6.51	74.4%	116.1	121.4	0.5x	12.6x	9.6x	NM
SYKE	Sykes Enterprises, Incorporated	24.85	24.91	19.01	99.8%	1,075.7	935.6	0.7x	6.8x	6.5x	18.4x
TTEC	TeleTech Holdings Inc.	25.45	29.97	21.52	84.9%	1,229.4	1,264.4	1.0x	8.1x	7.3x	17.7x
WNS	WNS (Holdings) Ltd.	24.32	25.97	17.11	93.6%	1,257.3	1,144.4	2.2x	10.9x	10.4x	22.5x
	` ' '										
							Mean	1.5x	11.9x	9.1x	25.9x
HR Services											
JOBS	51job Inc.	32.27	38.57	29.24	83.7%	1,903.9	1,358.3	4.6x	14.7x	11.8x	27.2x
ADP	Automatic Data Processing, Inc.	85.64	90.23	70.50	94.9%	40,692.0	38,749.6	3.1x	14.6x	16.1x	26.6x
BBSI	Barrett Business Services Inc.	42.84	63.45	18.25	67.5%	305.8	309.3	0.5x	NM	7.4x	NM
DHX	DHI Group, Inc.	8.92	11.49	6.73	77.6%	487.8	571.5	2.2x	7.7x	7.0x	17.5x
NSP	Insperity, Inc.	52.29	55.42	27.01	94.4%	1,325.0	1,019.9	0.4x	14.9x	10.2x	49.8x
MWW	Monster Worldwide, Inc.	6.34	7.73	3.41	82.0%	575.8	747.1	1.0x	10.9x	6.5x	NM
PAYX	Paychex, Inc.	49.62	51.72	39.80	95.9%	18,021.6	17,400.8	6.5x	15.3x	14.2x	27.4x
TW	Tow ers Watson & Co.	132.19	135.50	98.10	97.6%	9,244.5	8,853.8	2.4x	12.8x	11.8x	25.0x
						-,	-,				
							Mean	2.6x	13.0x	10.6x	28.9x
Information S	Services 1										
ABCO	The Advisory Board Company	53.28	66.04	37.47	80.7%	2,247.6	2.159.9	3.7x	52.4x	12.4x	NM
SCOR	comScore, Inc.	51.20	55.40	27.41	92.4%	1,750.4	1,733.8	5.3x	75.9x	19.1x	NM
CPRT	Copart, Inc.	37.57	38.50	29.93	97.6%	4,750.4	4,845.5	4.2x	11.6x	11.3x	25.0x
CEB	Corporate Executive Board Co.	79.86	81.12	57.58	98.4%	2,673.7	3,064.3	3.4x	15.6x	12.5x	53.2x
CSGP	CoStar Group Inc.	197.83	201.89	134.38	98.0%	6,392.3	6,250.3	10.9x	40.5x	46.2x	135.5x
TRAK	Dealertrack Technologies, Inc.	38.52	50.59	36.43	76.1%	2,094.0	2,650.8	3.1x	23.3x	11.9x	NM
DNB	Dun & Bradstreet Corp.	128.36	137.25	98.01	93.5%	4,624.9	5,967.5	3.5x	12.7x	11.6x	16.1x
EFX	Equifax Inc.	93.00	94.90	64.75	98.0%	11,112.3	12,544.6	5.1x	14.8x	13.8x	31.3x
FDS	FactSet Research Systems Inc.	159.20	161.05	102.31	98.9%	6,622.7	6,510.3	6.8x	18.8x	16.7x	30.1x
FICO	Fair Isaac Corporation	88.72	89.42	50.49	99.2%	2,788.1	3,300.5	4.2x	17.9x	14.0x	32.9x
FORR	Forrester Research Inc.	36.78	41.65	34.09	88.3%	664.0	559.5	1.8x	17.7x	18.2x	64.5x
П	Gartner Inc.	83.85	87.58	65.55	95.7%	7,338.8	7,381.4	3.7x	21.8x	17.7x	41.3x
IHS	IHS Inc.	113.76	143.92	106.03	79.0%	7,824.8	9,588.1	4.3x	17.8x	13.3x	39.1x
INWK	InnerWorkings Inc.	6.72	9.44	4.94	71.2%	355.3	437.3	0.4x	16.0x	9.0x	8.0x
LQDT	Liquidity Services, Inc.	9.88	27.14	7.32	36.4%	296.2	222.0	0.4x	4.6x	0.0x	NM
MORN	Morningstar Inc.	74.91	80.00	61.03	93.6%	3,322.6	3,130.4	4.1x	14.2x	12.3x	43.1x
RBA	Ritchie Bros. Auctioneers Incorporated	24.94	27.29	21.58	91.4%	2,689.9	2,577.5	5.4x	14.5x	13.2x	29.3x
, CD/ C	Tatorilo Di os. Madioneers indolporated	24.34	21.23	21.00	J1. 4 /0	2,000.0	2,011.0	J.4X	1-7.08	10.2	23.01
[1] CEB, CSGP,	and FORR are excluded from mean P/E calculat	ions.					Mean	4.1x	22.9x	14.9x	29.6x

^{*} Please see additional information in the "Notes" section at the end of this report



QUARTERLY INDUSTRY UPDATE | FIRST QUARTER 2015

Business Services *: Valuation Metrics by Sector (cont.)

		0. 1			o/ 655	Market	Enterprise			alue to:	
Ticker	Company Name	Stock Price	52 - V High	Veek Low	% of 52 Week High	Cap (\$ m m)	Value (\$ m m)	LTM Sales	LTM EBITDA	NTM FRITDA	P/E
Tiokei	Company Name	11100	Tiligiti	LOW	Weekingii	(Ψ ΙΠΙΠΙ)	(\$ 11111)	Calcs	LDITOR	LDITOA	172
IT Consulting											
ACN	Accenture plc	93.69	94.98	73.98	98.6%	58,673.8	55,195.8	1.8x	11.3x	10.8x	19.9x
CBR	Ciber, Inc.	4.12	5.09	2.84	80.9%	324.0	290.2	0.3x	13.1x	8.1x	NM
CTSH	Cognizant Technology Solutions Corporation	62.39	64.69	41.51	96.4%	38,034.0	35,896.8	3.5x	17.2x	14.5x	26.5x
CTG	Computer Task Group Inc.	7.31	17.47	7.27	41.8%	137.1	96.2	0.2x	4.7x	7.4x	11.4x
DST	DST Systems Inc.	110.71	111.08	81.83	99.7%	4,107.8	4,509.2	1.6x	9.8x	9.9x	7.6x
IGTE	iGATE Corporation	42.66	45.72	28.62	93.3%	3,450.0	3,950.2	3.1x	15.5x	13.3x	NM
PRFT	Perficient Inc.	20.69	20.94	14.05	98.8%	729.0	772.1	1.8x	13.1x	8.9x	NM
SNX	SYNNEX Corp.	77.25	80.28	59.27	96.2%	3,052.2	3,845.9	0.3x	8.7x	7.4x	16.9x
SYNT	Syntel, Inc.	51.73	52.99	38.26	97.6%	4,332.2	3,603.8	4.0x	13.2x	11.9x	17.4x
							_				
							Mean	1.8x	11.8x	10.2x	16.6x
Professional St	affing ²										
SWX:ADEN	Adecco S.A.	81.00	82.80	56.60	97.8%	14,049.3	15,226.5	0.6x	12.5x	11.5x	18.7x
AHS	AMN Healthcare Services Inc.	23.07	23.75	10.35	97.1%	1,088.9	1,244.6	1.2x	14.8x	11.3x	33.4x
CDI	CDI Corp.	14.05	19.24	12.91	73.0%	275.8	241.4	0.2x	6.9x	11.7x	89.2x
CCRN	Cross Country Healthcare, Inc.	11.86	13.51	5.26	87.8%	378.7	448.2	0.2x	28.4x	13.5x	NM
KELY.A	Kelly Services, Inc.	17.44	25.31	14.74	68.9%	659.7	668.5	0.1x	12.0x	7.2x	28.6x
KFRC	Kforce Inc.	22.31	24.99	17.20	89.3%	661.1	753.8	0.6x	13.3x	9.9x	24.0x
MAN	Manpow erGroup Inc.	86.15	87.39	57.55	98.6%	6,745.9	6,515.8	0.3x	8.0x	8.2x	16.3x
ASGN	On Assignment Inc.	38.37	39.86	25.98	96.3%	1,977.2	2,360.7	1.3x	12.4x	11.5x	26.3x
ENXTAM:RAND	Randstad Holding NV	56.48	57.84	30.12	97.6%	10,162.7	10,886.8	0.6x	15.4x	11.6x	31.2x
RCMT	RCM Technologies Inc.	6.70	9.25	5.56	72.4%	85.1	98.7	0.5x	8.3x	0.0x	12.4x
RECN	Resources Connection Inc.	17.50	18.54	11.84	94.4%	658.8	555.5	1.0x	11.1x	9.7x	29.8x
RHI	Robert Half International Inc.	60.52	63.27	39.57	95.7%	8,178.7	7,892.9	1.7x	14.4x	12.4x	26.8x
TBI	TrueBlue, Inc.	24.35	31.30	19.82	77.8%	1,011.6	1,192.1	0.5x	10.2x	8.5x	15.3x
	,					.,	.,				
[2] CCRN is exclu	ded from mean EV / LTM EBITDA calculations.						Mean	0.7x	11.6x	9.8x	29.3x
Marketing Serv		40.40	05.74	40.04	E4 70/	4 400 0	4 500 0		0.0	- 4	
ACXM	Acxiom Corporation	18.49	35.74	16.04	51.7%	1,428.8	1,598.0	1.5x	9.2x	7.4x	NM
HHS	Harte-Hanks Inc.	7.80	9.07	5.65	86.0%	482.0	507.9	0.9x	9.1x	7.4x	20.5x
VVI	Viad Corp	27.82	28.82	19.92	96.5%	559.2	655.5	0.6x	7.9x	7.9x	14.9x
							Mean	1.0x	8.7x	7.6x	17.7x
Specialty Cons											
CBZ	CBIZ, Inc.	9.33	9.44	7.78	98.8%	459.2	663.0	0.9x	8.7x	7.4x	15.8x
CRAI	CRA International Inc.	31.12	32.50	19.10	95.8%	286.5	239.9	0.8x	7.9x	4.6x	22.6x
EXPO	Exponent Inc.	88.90	91.90	64.81	96.7%	1,144.2	989.8	3.4x	14.4x	12.8x	30.2x
FCN	FTI Consulting, Inc.	37.46	42.70	28.59	87.7%	1,549.8	1,977.1	1.1x	9.6x	8.6x	26.0x
HURN	Huron Consulting Group Inc.	66.15	78.89	57.18	83.9%	1,392.9	1,493.3	1.8x	9.6x	8.3x	19.2x
MMS	MAXIMUS, Inc.	66.76	66.93	37.94	99.7%	4,396.8	4,248.3	2.4x	15.3x	13.8x	29.7x
NCI	Navigant Consulting Inc.	12.96	19.00	12.39	68.2%	623.2	730.3	1.0x	6.3x	6.3x	NM
HCKT	The Hackett Group, Inc.	8.94	9.37	5.78	95.4%	266.8	270.5	1.3x	12.2x	9.0x	27.1x
							Mean	1.6x	10.5x	8.8x	24.4x
							Wear	1.00	10.01	0.07	27.77
OVERALL BUSIN	NESS SERVICES SECTOR						Mean	1.9x	12.7x	10.0x	24.0x

^{*} Please see additional information in the "Notes" section at the end of this report



QUARTERLY INDUSTRY UPDATE | FIRST QUARTER 2015

Notes

- Sources: Capital IQ, Bloomberg, company 10-K, 10-Q and 8-K SEC filings, annual reports, press releases, Bureau of Labor Statistics and others as indicated.
- Any public companies chosen for the "SCA Business Services Universe" are companies commonly used for industry information to show performance within a sector. They do not include all public companies that could be categorized within the sector and were not created as benchmarks; they do not imply benchmarking and do not constitute recommendations for a particular security and/or sector. The charts and graphs used in this report have been compiled by SOLIC Capital Advisors solely for purposes of illustration.

For further information on our Business Services, please contact: Edward R. Casas, Senior Managing Director, ecasas@soliccapital.com Gregory Hagood, Senior Managing Director, ghagood@soliccapital.com

To view all of quarterly industry reports or to make changes to your subscription(s), please go to www.soliccapital.com/SOLIConnect

About SOLIC

SOLIC Capital Advisors, LLC ("SCA") is a leading specialty investment bank providing merger & acquisition, restructuring, capital placement and valuation advisory services to companies, lenders, institutional investors, the legal community and other creditor constituencies. SCA is a subsidiary of SOLIC Holdings, LLC which includes: SOLIC Capital Advisors (financial advisory), SOLIC Capital Partners (principal investing), SOLIC Capital, LLC (FINRA registered Broker/Dealer), and SOLIC Capital Management (asset management services).

SCA gathers its data from sources it considers reliable. However, it does not guarantee the accuracy or completeness of the information provided within this publication. Any opinions presented reflect the current judgment of the authors and are subject to change. SCA makes no warranties, expressed or implied, regarding the accuracy of this information or any opinions expressed by the authors. (Officers, directors and employees of SOLIC and its subsidiaries may have positions in the securities of the companies discussed.) This publication does not constitute a recommendation with respect to the securities of any company discussed herein, and it should not be construed as such. SCA or its affiliates may from time to time provide investment banking or related services to these companies. Like all SCA employees, the authors of this publication receive compensation that is affected by overall firm profitability.

©2015 SOLIC Capital Advisors, LLC. All rights reserved.

Investment banking, private placement, merger, acquisition and divestiture services offered through SOLIC Capital, LLC. Member FINRA/SIPC. SOLIC is not a certified public accounting firm and does not provide audit, attest, or public accounting services.

QUARTERLY INDUSTRY UPDATE | FIRST QUARTER 2015

Recent Representative Engagements *

\$75,000,000

has affiliated with VCU Medical Center

Financial Advisor to

Community Memorial

Healthcenter

\$750,000,000

Assets under

Management

Community Memorial

Healthcenter
















Financial Advisor







\$212,320,000

Debt Restructuring









Financial Advisor

Fiduciary Oversight





Energy Future Holdings



ENERGY





Financial and Restructuring Advisor in Connection with Chapter 11 Bankruptcy



Financial Advisor to Chairman of the Board and its Disinterested Directors in Connection with Restructuring Advisor Chapter 11 Bankruptcy



MANUFACTURING, **BUSINESS** SERVICES, OTHER







Financial Advisor



^{*} Includes transactions led by the team of SOLIC professionals at predecessor firms

Sell Side Advisor