BUSINESS SERVICES *Quarterly Update First Quarter 2018*



NCO

TEAMWORK

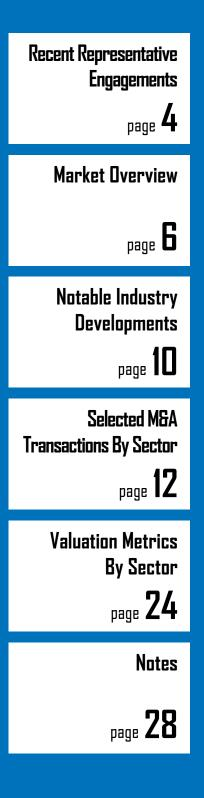
DE

Business

CAPITAL PLACEMENTS • MERGERS, ACQUISITIONS & DIVESTITURES • RESTRUCTURINGS



Table Of Contents





Q1 2018 Highlights

May, 2018

For the First Quarter of 2018, the SCA Business Services Index outperformed the S&P 500. While the S&P 500 declined by 2% due to growing investor worries over rising interest rates and trade restrictions, the SCA Business Services index was up 2.0%. HR Services (up 12.9%) led all sectors, followed IT Services (up 5.3%) and IT Consulting (up 4.3%) which continued their outperformance during recent guarters. The only sector that substantially underperformed was Marketing Services (down 10%) which was negatively impacted by concerns about the revenue outlook for traditional advertising firms given changing media habits.

While overall M&A volume in the Business Services sector was down slightly compared with 2017, there continued to be a consistent balance between platform PE acquisitions and strategic consolidation acquisitions. Notable merger and acquisition transactions during the quarter included:

- Meredith Corporation (NYSE: MDP) sold Meredith Xcelerated Marketing, a content based, digital marketing agency, to Accenture plc (NYSE:ACN)
- Webster Capital acquired travel nurse staffing firm Emerald Health Services
- Update Legal, the fourth-largest legal staffing firm in the U.S., was acquired by Driven Inc., a legal e-discovery and data management solutions provider
- MidOcean Partners invested in The Planet Group, a provider of staffing and consulting in the life sciences and diversified energy and engineering markets
- software and services
- JLL Partners acquired Xcellence, a provider of discovery and data management IT services in the U.S. and internationally
- InGenesis Inc., a San Antonio-based healthcare staffing firm, acquired Kelly Healthcare Resources, the healthcare specialty business of Kelly Services (NASD: KELYA)
- Frontenac Company acquired a controlling stake in TPC Training Systems and JADE Learning, a provider of maintenance, repair, and operator training solutions, from **Renovus Capital Partners**

We welcome your comments and hope you find our SOLIConnect report informative.

Gregg F Hayord

Gregory Hagood Senior Managing Director ghagood@soliccapital.com

• ADP (NASD: ADP) acquired WorkMarket, a provider of freelancer management

Edward R. Casas Senior Managing Director ecasas@soliccapital.com



Recent Representative Engagements *



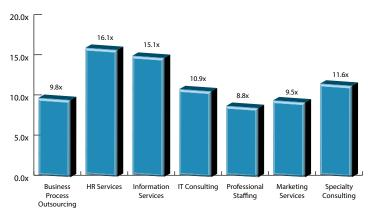
* Includes transactions led by the team of SOLIC professionals at predecessor firms

Page Left Intentionally Blank

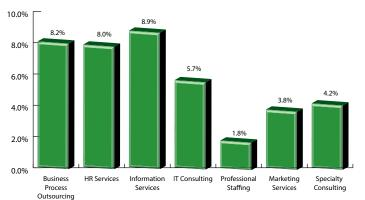


Market Overview

Enterprise Value to NTM EBITDA by SCA Sector

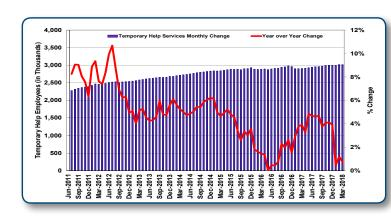


LTM Annual Revenue Growth by SCA Sector

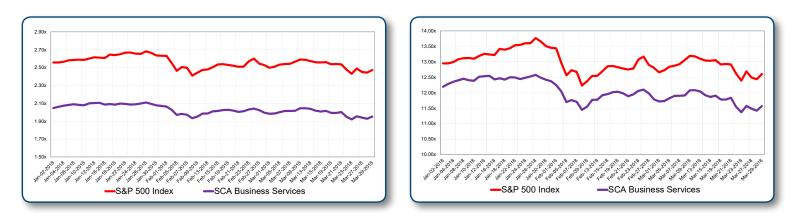


Revenue and EBITDA valuation multiples were mixed in Q1 compared to Q4, partially as a result of equity pricing and trading volatility from trade tariff uncertainties.

Temporary Help Services Trends



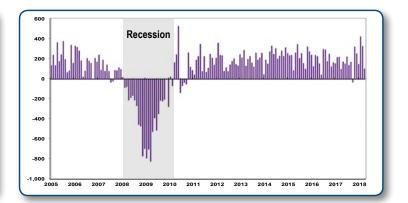
SCA Business Services Universe vs. S&P 500 Total Enterprise Value / Revenue



* Please see pages 24-27 for SCA Business Services Universe and additional information in the "Notes" section at the end of this report



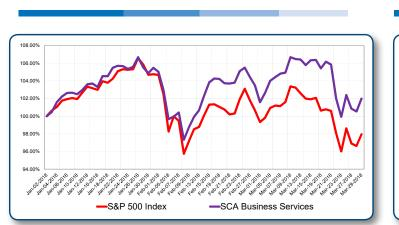
Net Change in U.S. Employment



SCA Business Services Universe vs. S&P 500 Total Enterprise Value / EBITDA

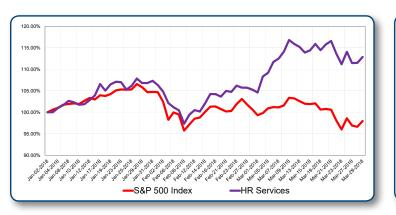


Sector Stock Performance (one year)

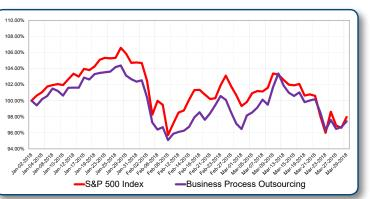


SCA Business Services Universe vs. S&P 500

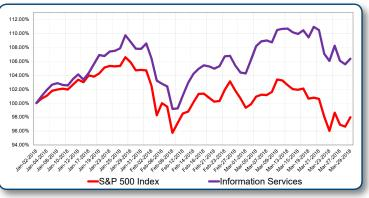
SCA HR Services Sector vs. S&P 500



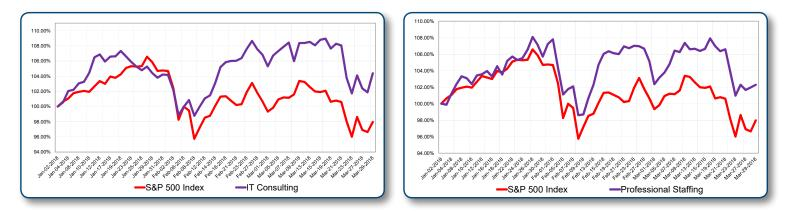
SCA Business Process Outsourcing Sector vs. S&P 500



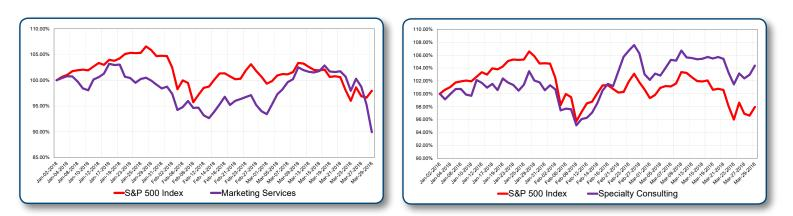
SCA Information Services Sector vs. S&P 500



SCA IT Consulting Sector vs. S&P 500



SCA Marketing Services Sector vs. S&P 500



* Please see pages 24-27 for SCA Business Services Universe and additional information in the "Notes" section at the end of this report



SCA Professional Staffing Sector vs. S&P 500

SCA Specialty Consulting Sector vs. S&P 500



Notable Industry Developments



S&P Information Technology Index Gains Ease

The Standard and Poor's Information Technology Index experienced its first stagnant quarter in the past three years, with a slight increase of +3.2% during the first quarter 2018 compared to a +8.65% increase in the fourth quarter 2017. Recent trade tariff discussions and policy uncertainty fueled equity trading volatility. The S&P Information Technology Index outperformed the S&P 500 index by +5.24 percentage points during the first quarter 2018, with the S&P 500 index posting a slight decline of -2.04%.

Service Industries Lead Gain in Nonfarm Payroll Employment Increases by 103,000

Total nonfarm payroll employment, as reported by the Bureau of Labor Statistics, expanded by +103,000 in March after a robust gain of +326,000 in February. Professional service jobs increased by +33,000, followed closely by gains in healthcare/education of +25,000 and manufacturing of +22,000, despite a contraction in construction of -15,000 compared to last month. The unemployment rate remained unchanged in March at 4.1%, and the number of unemployed persons decreased to 6.58 million.

Small Business Optimism Remains High

The most recent National Federation of Independent Business (NFIB) report stated the NFIB Small Business Optimism Index slipped slightly in March, falling -2.9 points to 104.7 from February, however, it remains amongst the highest readings in the history of the survey. For the first time since 1982, taxes are no longer rated the #1 business problem for small business owners due to recent changes to the federal tax bill. Sales increased by +14 points, consistent with reports of strong sales during the holiday season. Employment hiring, capital expenditures on equipment, and land acquisition remain at strong levels according to small business owner participants, a foreshadow of continued confidence in the economy.

First Quarter 2018

Private Sector Employment Gains Momentum

According to the March ADP National Employment Report, private sector employment increased by +241,000 jobs compared to last month. Goodsproducing employment rose by +65,000 jobs in March, nearly doubling the growth in February of +37,000 jobs. Service-providing employment rose by +176,000 jobs in March, a slight reduction in hiring from +198,000 last month. The ADP National Employment Report indicates that professional & business increased by +44,000 jobs in March, trade, transportation & utilities grew by +40,000, construction grew by +31,000, manufacturing grew by +29,000, education & healthcare grew by +28,000 jobs, leisure & hospitality grew by +26,000, financial activities grew by +18,000, and other services grew by +17,000. The strong employment momentum in the first quarter 2018 contributed to a higher average monthly gain compared to the monthly average in 2017, with manufacturing hiring at its highest levels since 2015.

Temporary Penetration Rate Maintains Momentum

Temporary jobs increased by +19,000 in the first quarter 2018 while the temporary penetration rate continued its 32nd consecutive quarter of year-over-year increases in demand. The "temporary penetration rate" represents the percentage of temporary workers to total workers and is commonly used as a metric to track the staffing sector. The temporary penetration remained high at 2.04% of the total labor market in March, according to the Bureau of Labor Statistics. The temporary penetration rate is significant, as marginal increases have a larger macroeconomic impact, amplifying growth as the broader labor market improves. Continued GDP growth, reduced government regulations, and a lower corporate tax continue to be a harbinger of future temp help momentum.

GDP Growth Decelerates

The Bureau of Labor Statistics reported first quarter 2018 GDP growth of +2.3% compared to an expected +2.0% and a revised GDP growth of +2.9% last quarter. First quarter 2018 growth was affected by weaker consumer spending growth and tightening in labor markets. Q1 GDP is traditionally sluggish compared to other quarters due to a decrease in temporary seasonal jobs and the effects of winter months. Business investment spending slowed to 4.7% compared to double digit growth last quarter. Second quarter 2018 GDP growth is highly anticipated as consumer spending and housing starts will feel the impact of the Trump Administration's \$1.5 trillion tax cut as well as expected increases in government spending from the recently signed government budget.

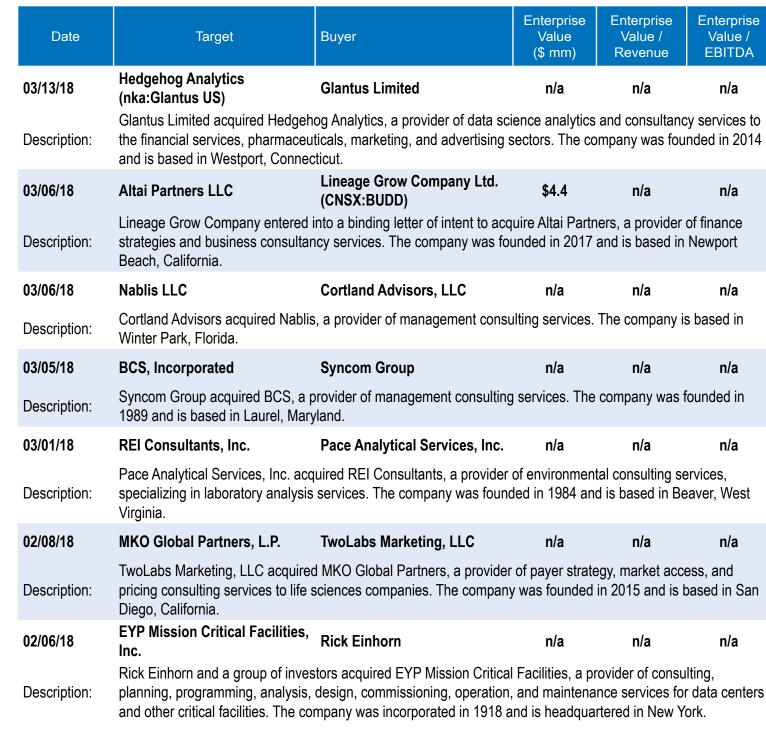


C Selected M&A Transactions

Date	Target	Buyer	Enterprise Value (\$ mm)	Enterprise Value / Revenue	Enterprise Value / EBITDA	
Busines	s Process Outsourd	cing				
02/12/18	Happy Homes LLC	Kazi IT Center Ltd.	\$7.3	n/a	n/a	
Description:	Kazi IT Center acquired Happy H	azi IT Center acquired Happy Homes, a business outsourcing company, for \$7.3 million.				

Consulting Services

03/30/18	RMSA Retail Solutions, LLC	ESW Capital, LLC	n/a	n/a	n/a
Description:	· ·	tail Solutions, a provider of plannin ing software platform. The compan	•	•	
03/29/18	C3 Consulting LLC	Ankura Consulting Group, LLC	n/a	n/a	n/a
Description:	• • •	a definitive agreement to acquire (y was incorporated in 2005 and is	•	•	•
03/29/18	Silverlode Consulting Corp.	GBX Group LLC	n/a	n/a	n/a
Description:	· ·	Consulting, a provider of site select y was founded in 2002 and is base		•	nt consulting
03/21/18	Hornby Zeller Associates, Inc.	Public Consulting Group, Inc.	n/a	n/a	n/a
Description:	• • •	d Hornby Zeller Associates, a provi profit agencies. The company was			•
03/19/18	Norwest Corporation	Stantec Inc. (TSX:STN)	n/a	n/a	n/a
Description:		tent to acquire Norwest Corporatio urce industries in the U.S. and inter City, Utah.	•	•	





Limited	n/a	n/a	n/a
	Enterprise	Enterprise	Enterprise
	Value	Value /	Value /
	(\$ mm)	Revenue	EBITDA

Glantus Limited acquired Hedgehog Analytics, a provider of data science analytics and consultancy services to the financial services, pharmaceuticals, marketing, and advertising sectors. The company was founded in 2014

Grow Company Ltd. BUDD) ing letter of intent to acquire es. The company was found		•	
I Advisors, LLC er of management consulting	n/a g service	n/a es. The company is b	n/a based in
Group management consulting se	n/a rvices. Tl	n/a he company was fou	n/a unded in
alytical Services, Inc. Consultants, a provider of e The company was founded		-	
s Marketing, LLC obal Partners, a provider of p ompanies. The company wa	•	•••	
horn red EYP Mission Critical Fa ommissioning, operation, an		•	•

and other critical facilities. The company was incorporated in 1918 and is headquartered in New York.



Date	Target	Buyer	Enterprise Value (\$ mm)	Enterprise Value / Revenue	Enterprise Value / EBITDA		
01/29/18	RGS Associates, Inc.	USfalcon Inc.	n/a	n/a	n/a		
Description:	•	tes, a provider of management cons 84 and is headquartered in Arlingto	•	s for the federal	government.		
01/24/18	lansiti Performance Group, Inc.	TiER1 Performance Solutions, LLC	n/a	n/a	n/a		
Description:	TiER1 Performance Solutions ac	quired lansiti Performance Group ange, and change implementation so	•	•	· •		
01/22/18	Toxicology Regulatory Services, Inc.	Trinity Consultants, Inc.	n/a	n/a	n/a		
Description:	Trinity Consultants acquired Toxicology Regulatory Services, a provider of toxicology, quality assurance, and product stewardship consulting services. The company was founded in 1991 and is based in Charlottesville, Virginia.						
01/16/18	Brakke Consulting, Inc.	Stonehaven Consulting AG	n/a	n/a	n/a		
Description:	• •	ed to acquire Brakke Consulting, a phealth and nutrition, pet care, and vertered in Dallas, Texas.		•	•		
01/10/18	Rumba Solutions LLC	Technosoft Corporation	n/a	n/a	n/a		
Description:	Technosoft Corporation acquired intelligence solutions.	Rumba Solutions, a provider of IT	consulting serv	vices and busine	ess		
01/09/18	GCR Inc.	Hammond, Kennedy, Whitney & Company Inc.	\$124.0	n/a	n/a		
Description:	Hammond, Kennedy, Whitney & approximately \$120 million on De	Company acquired GCR from Clea	rview Capital, I	LC and others	for		
01/05/18	White Environmental Consultants Inc.	ATC Group Services LLC	n/a	n/a	n/a		
Description:		hite Environmental Consultants, a p ruction companies. The company is		•			

Date	Target	Buyer	Enterprise Value (\$ mm)	Enterprise Value / Revenue	Enterprise Value / EBITDA		
01/05/18	Metavero LLC	Vertical Edge Consulting Group Inc.	n/a	n/a	n/a		
Description:	consulting services with a combin	Vertical Edge Consulting Group acquired Metavero, a provider of enterprise performance management consulting services with a combination of financial and technical services for end to end process improvements. The company was founded in 2011 and is based in Chicago, Illinois.					
01/05/18	Heartland Tech Group, LLC	ConnectWise, Inc.	n/a	n/a	n/a		
Description:	•	Groups Heartland Tech Group, a p was founded in 2001 and is base			gement		
01/04/18	Consumer Centric Consulting LLC	Columbus Consulting International, LLC	n/a	n/a	n/a		
Description:	5	I acquired Consumer Centric Cons is based in Plymouth, Massachus		der of retail mar	nagement		

HR Services							
03/30/18	TPC Training Systems, Inc. and JADE Learning LLC	Frontenac Company	n/a	n/a	n/a		
Description:	Frontenac Company acquired a controlling stake in TPC Training Systems and JADE Learning, a provider of maintenance, repair, and operator training solutions, from Renovus Capital Partners.						
03/20/18	Trapani Dickins & Associates Employee Benefits and Insurance, Inc.	OneDigital Health and Benefits, Inc.	n/a	n/a	n/a		
Description:	•	cquired Trapani Dickins & Associat utions, payroll, and human resource s, California.	• •				
01/19/18	MatrixOneSource Inc.	GPB Capital Holdings, LLC	n/a	n/a	n/a		
Description:		a majority ownership stake MatrixO sing, and related employment serv		h provides BPC) solutions for		



Date	Target	Buyer	Enterprise Value (\$ mm)	Enterprise Value / Revenue	Enterprise Value / EBITDA		
01/11/18	Insight Performance, Inc.	OneDigital Health and Benefits, Inc.	n/a	n/a	n/a		
Description:	OneDigital Health and Benefits acquired Insight Performance, a provider of strategic human resources consulting and employee benefits brokerage services. The company was founded in 1995 and is based in Dedham, Massachusetts.						
01/10/18	Employer Essentials Inc.	G&A Outsourcing, Inc.	n/a	n/a	n/a		
Description:	G&A Partners acquired Employe Englewood, Colorado.	r Essentials, a provider of human re	esource service	es. The compan	y is based in		
01/03/18	Elements PEO, Inc.	Employers HR, LLC	n/a	n/a	n/a		
Description:		s PEO, a provider of workers comp administration. The company was fo		-			
01/02/18	TelePayroll, Inc.	Asure Software, Inc. (NasdaqCM:ASUR)	n/a	n/a	n/a		
Description:		roll, a provider of business service nall and large companies in the U.S					

IT Services

03/30/18	Clearent, LLC and FieldEdge	, Advent International Corporation; FTV Capital	n/a	n/a	n/a
Description:	Clearent and FieldEdge. Cleare	on, FTV Capital, other existing investor ent is a provider of payment processing erchants. FieldEdge, is a provider of s	g services to f	financial instituti	ions, ISOs
03/29/18	Element Solutions LLC	Hinduja Global Solutions UK limited	\$8.8	1.0x	n/a
Description:	provider of digital consulting an	gned an agreement to acquire a 57% of id implementation services, including s sses. The company was founded in 20	trategy, desig	n, and technolo	bgy for digital

Date	Target	Buyer	Enterprise Value (\$ mm)	Enterprise Value / Revenue	Enterprise Value / EBITDA			
03/28/18	10 Foot Wave, LLC	Spectrio, LLC	n/a	n/a	n/a			
Description:	Spectrio, LLC acquired 10 Foo 2007 and is based in Charlotte	t Wave, a provider of digital signage : , North Carolina.	services. The c	ompany was fo	unded in			
03/27/18	Public Safety Corporation	Superion, LLC	n/a	n/a	n/a			
Description:		Superion acquired Public Safety Corporation, a provider of operations and data security services. The company was incorporated in 2013 and is based in Bonita Springs, Florida.						
03/22/18	Cartesian, Inc.	Blackstreet Capital Management, LLC	\$10.6	0.2x	NM			
Description:	Blackstreet Capital Management entered into an agreement and plan of merger to acquire Cartesian, a provider of consulting services and managed solutions to communications and digital media. The company was founded in 1990 and is based in Overland Park, Kansas.							
03/22/18	TekTegrity, Inc.	CIO Solutions, Inc.	n/a	n/a	n/a			
Description:	•	e TekTegrity, a provider of IT manage company was founded in 2001 and						
03/21/18	Cynosure, Inc	Zensar Technologies, Inc.	\$33.0	1.7x	n/a			
Description:	•	nto a definitive agreement to acquire e company was founded in 2012 and						
03/20/18	MuleSoft, Inc.	Salesforce.com, Inc. (NYSE:CRM)	\$6,607.4	22.3x	NM			
Description:	Salesforce.com entered into a definitive agreement to acquire MuleSoft, a provider of Anypoint Platform that allows user connectivity to various applications. The company was incorporated in 2006 and is headquartered in San Francisco, California.							
03/14/18	Evident.io, Inc.	Palo Alto Networks, Inc. (NYSE:PANW)	\$300.0	n/a	n/a			
Description:		o a definitive agreement to acquire Events in a company was incorporated			•			



Date	Target	Buyer	Enterprise Value	Enterprise Value /	Enterprise Value /	
			(\$ mm)	Revenue	EBITDA	
03/13/18	Talent Rover LLC and Jobscience, Inc.	Bullhorn, Inc.	n/a	n/a	n/a	
Description:	Bullhorn, Inc. acquired Talent Roy management (CRM) solutions.	ver and Jobscience, a provider of c	loud-based cus	stomer relations	ship	
02/22/18	Provade, Inc.	Smart ERP Solutions Inc.	n/a	n/a	n/a	
Description:	Smart ERP Solutions Inc. acquire	es Provade, a provider of enterprise	e vendor mana	gement system	S.	
02/20/18	Compex Corporation	Knowles Corporation (NYSE:KN)	\$16.0	n/a	n/a	
Description:	Knowles Corporation acquired Compex Corporation, a provider of on-site information technology management solutions.					
02/15/18	Arrow Systems Integration, Inc.	ConvergeOne Holdings, Inc. (NasdaqCM:CVON)	\$30.7	n/a	n/a	
Description:		n agreement to acquire Arrow Syste logies. The company was founded	•			
02/13/18	Mozy, Inc. and certain related business assets owned by Dell EMC	Carbonite, Inc. (NasdaqGM:CARB)	\$145.8	n/a	n/a	
Description:	Carbonite entered into a definitive and data access solutions, from I	e master acquisition agreement to a Dell EMC.	acquire Mozy, a	a provider of on	line back up	
02/09/18	Karbyn, Inc.	The Reference N.V.	\$0.5	n/a	n/a	
Description:	•	Karbyn, a provider of application of was founded in 2012 and is base	•	•	systems	
02/06/18	ADEX Corporation and ADEX Puerto Rico LLC	Spectrum Global Solutions, Inc. (OTCPK:SGSI)	\$5.0	0.3x	5.0x	
Description:	•	ed into a definitive agreement to ac ess and wireline telecom and projec	•	•	ADEX Puerto	
02/05/18	Carnegie Affiliates, Inc.	Resource1 LLC	n/a	n/a	n/a	
Description:	Resource1 acquired Carnegie Aft the New York-metro region.	filiates, a boutique IT search firm sr	pecializing in pe	ermanent staffir	ng solutions in	

Date	Target	Buyer	Enterprise Value (\$ mm)	Enterprise Value / Revenue	Enterprise Value / EBITDA			
01/29/18	SingleHop, LLC	Internap Corporation (NasdaqGS:INAP)	\$132.0	2.8x	8.0x			
Description:		purchase and sale agreement to a sting solutions and services in the U Chicago, Illinois.						
01/22/18	WorkMarket Inc.	Automatic Data Processing, Inc.	n/a	n/a	n/a			
Description:	Automatic Data Processing acqui solutions, from various sharehold	red WorkMarket, a provider of autoers.	omated build a	nd scale flexible	e workforce			
01/11/18	DST Systems, Inc.	SS&C Technologies Holdings, Inc. (NasdaqGS:SSNC)	\$5,671.1	2.6x	11.5x			
Description:	•	SS&C Technologies entered into a definitive agreement to acquire DST Systems, a provider of technology- based information processing and servicing solutions. The company was founded in 1968 and is headquartered						
01/02/18	Xcellence, Inc.	JLL Partners; JLL Partners Fund VII, L.P.	n/a	n/a	n/a			
Description:		Inc., doing business as Xact Data w services for law firms and corpor		rovider of eDisc	overy, data			
Market	ing Services							
03/29/18	Meredith Xcelerated Marketing	Accenture plc	n/a	n/a	n/a			
Description:	Accenture entered into an agreen online marketing company, from N	nent to acquire Meredith Xcelerated Meredith Corporation.	d Marketing, w	hich operates a	s a digital/			
03/27/18	Online Automotive Solutions	UpCurve Inc.	\$4.0	n/a	n/a			
Description:	UpCurve acquired all assets of O	nline Automotive Solutions, a provi	der digital mar	keting services.				
03/21/18	Rise Interactive, Inc.	Quad/Graphics, Inc.	n/a	n/a	n/a			

Date	Target	Buyer	Enterprise Value (\$ mm)	Enterprise Value / Revenue	Enterprise Value / EBITDA
01/29/18	SingleHop, LLC	Internap Corporation (NasdaqGS:INAP)	\$132.0	2.8x	8.0x
Description:		purchase and sale agreement to a ting solutions and services in the U Chicago, Illinois.	-	-	
01/22/18	WorkMarket Inc.	Automatic Data Processing, Inc.	n/a	n/a	n/a
Description:	Automatic Data Processing acquir solutions, from various sharehold	red WorkMarket, a provider of autoers.	omated build a	nd scale flexible	e workforce
01/11/18	DST Systems, Inc.	SS&C Technologies Holdings, Inc. (NasdaqGS:SSNC)	\$5,671.1	2.6x	11.5x
Description:	•	a definitive agreement to acquire D I servicing solutions. The company			•••
01/02/18	Xcellence, Inc.	JLL Partners; JLL Partners Fund VII, L.P.	n/a	n/a	n/a
Description:	management and managed review	Inc., doing business as Xact Data w services for law firms and corpor		rovider of eDisc	overy, data
Marketi	ng Services				
03/29/18	Meredith Xcelerated Marketing	Accenture plc	n/a	n/a	n/a
Description:	Accenture entered into an agreem online marketing company, from N	nent to acquire Meredith Xcelerated	d Marketing, w	hich operates a	s a digital/
03/27/18	Online Automotive Solutions	UpCurve Inc.	\$4.0	n/a	n/a
Description:	UpCurve acquired all assets of Or	nline Automotive Solutions, a provi	der digital mar	keting services.	
03/21/18	Rise Interactive, Inc.	Quad/Graphics, Inc.	n/a	n/a	n/a
Description:	Quad/Graphics acquired an additi consultancy services.	onal majority stake in Rise Interac	tive, which offe	rs sales and m	arketing



Date	Target	Buyer	Enterprise Value (\$ mm)	Enterprise Value / Revenue	Enterprise Value / EBITDA
03/21/18	Group MW	SalesLink, LLC	n/a	n/a	n/a
Description:	•	up MW, a provider of communicatio marketing expertise for suppliers of tar and e-commerce businesses.			
03/13/18	SHIFT, Inc.	Mudd, Inc.	n/a	n/a	n/a
Description:	Mudd, Inc. acquired a majority st services.	ake in SHIFT, which provides brand	d management	and digital marl	keting
03/06/18	BTW Agency LLC	Kreps DeMaria	n/a	n/a	n/a
Description:	Kreps DeMaria Public Relations communications company.	& Marketing acquired BTW Agency	, which operate	es as a marketin	g
03/01/18	Fixation Marketing, Inc.	Fort Group, Inc.	n/a	n/a	n/a
Description:	Fort Group, acquired Fixation Ma Whiddon.	rketing, which offers public relation	s and marketin	ig solutions, from	m Jean
02/28/18	ConnellyWorks, Inc.	Yes& Holdings, LLC	n/a	n/a	n/a
Description:	Yes& Holdings acquired Connelly	works, a provider of direct marketi	ng services.		
02/26/18	nFusion Group, LLC	Springbox, Ltd.	n/a	n/a	n/a
Description:	Springbox acquired nFusion Gro	up, which operates as a marketing	agency.		
02/22/18	AboveNation Media, LLC	Huntsworth plc	\$2.3	1.8x	4.7x
Description:	Huntsworth acquired a majority s relationship marketing agency, from	take in AboveNation Media, which on shareholders for \$1.8 million.	operates as a c	digital and custo	mer
02/21/18	Ivie & Associates, Inc.	Quad/Graphics, Inc.	\$108.5	n/a	n/a
Description:	Quad/Graphics acquired Ivie & A \$110 million.	ssociates, a provider of marketing a	and advertising	services, for ap	oproximately
02/05/18	Causely	Skyfii Limited	\$3.3	n/a	n/a
Description:		Causely, a marketing services busir um-sized enterprise customers (SM		isting	

Date	Target	Buyer	Enterprise Value (\$ mm)	Enterprise Value / Revenue	Enterprise Value / EBITDA
01/11/18	Resource Plus of North Florida, Inc.	SPAR Marketing Force, Inc.	\$6.2	n/a	n/a
Description:	SPAR Marketing Force, Inc. ente of North Florida for \$3.15 million	red into a stock purchase agreeme on October 13, 2017.	nt to acquire 5	1% stake in Res	source Plus
01/03/18	Agent Marketing, LLC	IDX, LLC	\$6.0	n/a	n/a
Description:	IDX acquired Agent Marketing, a	provider of marketing services for h	orands and tec	hnology produc	ts.

Professional Staffing										
03/12/18	Circharo Acquisition Corp.	Gen Cap America, Inc.	n/a	n/a	n/a					
Description:	•	nagement of CoreMedical Group a facilities and hospitals, in a mana	•	ical Group, whi	ich offers					
03/07/18	Tempus LLC	Webster Capital	n/a	n/a	n/a					
Description:	Webster Capital acquired Temp services to hospitals.	us, which operates as a healthcar	e staffing compan	y offering temp	oorary staffing					
03/05/18	Victory Personnel Services Inc.	CorTech, LLC	n/a	n/a	n/a					
Description:	CorTech International acquired payroll provider.	Milwaukee-based Victory Personn	nel Services, a div	ersity temporar	y labor					
02/28/18	Maxsys Solutions, LLC	Yoh Services LLC	n/a	n/a	n/a					
Description:	Yoh Services acquired Maxsys	Solutions, which offers recruitmen	t services to inforr	mation technolo	ogy industry.					
02/21/18	Clearwater Legal	CertaTech Solutions	n/a	n/a	n/a					
Description:	CertaTech Solutions acquired C consultants, and other legal sup	learwater Legal, which specializes	s in matching cont	ract attorneys,	e-discovery					
02/09/18	Professional Placement Resources, LLC	Medical Solutions LLC	n/a	n/a	n/a					
Description:	Medical Solutions entered into definitive agreement to acquire Professional Placement Resources, a healthcare staffing company, from Trivest Partners and others.									



Date	Target	Buyer	Enterprise Value (\$ mm)	Enterprise Value / Revenue	Enterprise Value / EBITDA
01/29/18	Update Legal, Inc.	Driven, Inc.	n/a	n/a	n/a
Description:	Driven acquired Update Legal, a	provider of legal recruiting and plac	ement service	S.	
01/26/18	Mark/Ryan Associates, Ltd.	The Reserves Network, Inc.	n/a	n/a	n/a
Description:	The Reserves Network acquired recruitment services.	Mark/Ryan Associates, which offers	s finance, acco	unting, and adn	ninistrative
01/10/18	Kelly Services, Inc Healthcare Specialty Staffing Business	InGenesis, Inc.	n/a	n/a	n/a
Description:	InGenesis agreed to acquire the I	Healthcare specialty staffing busine	ess of Kelly Se	rvices.	
01/09/18	Career Professionals Inc.	SEEK Professionals, LLC	n/a	n/a	n/a
Description:	SEEK Professionals acquired Ca Krueger Knight.	reer Professionals, which offers pe	rmanent staffin	g services, fron	n Debra

Page Left Intentionally Blank



H Valuation Metrics by Sector



HR Serv	ices ^[2]								
JOBS	51job, Inc.	86.04	96.3%	5,321.8	4,483.5	10.2x	31.2x	21.9x	92.1x
ADP	Automatic Data Processing, Inc.	113.48	90.6%	50,302.2	50,528.0	4.0x	18.5x	17.4x	29.3x
BBSI	Barrett Business Services, Inc.	82.88	92.2%	605.4	549.2	0.6x	15.5x	12.7x	24.9x
DHX	DHI Group, Inc.	1.60	34.0%	80.7	110.0	0.5x	3.6x	3.3x	4.8x
NSP	Insperity, Inc.	69.55	95.8%	2,921.3	2,669.5	0.8x	18.5x	13.5x	34.6x
PAYX	Paychex, Inc.	61.59	84.3%	22,127.8	21,764.3	6.6x	15.5x	15.2x	24.7x
					Mean	2.5x	17.0x	16.1x	28.4x

[1] TTEC has been excluded from mean P/E multiple calculation.

[2] JOBS has been excluded from mean Revenue, LTM EBITDA, and P/E multiple calculations;

DHX has been excluded from mean LTM EBITDA, NTM EBITDA, and P/E multiple calculations.



Ticker	Company Name	Stock Price	% of 52 Week High	Market Cap (\$mm)	Enterprise Value (\$mm)	Enterprise Value to:			P/E
						LTM Revenue	LTM EBITDA	NTM EBITDA	
Informati	on Services ^[3]						•		
CPRT	Copart, Inc.	50.93	98.4%	11,815.5	12,133.3	7.4x	18.5x	17.1x	35.8x
CSGP	CoStar Group, Inc.	362.68	95.8%	13,090.8	11,879.4	12.3x	47.4x	32.2x	99.1x
DNB	The Dun & Bradstreet Corporation	117.00	89.3%	4,338.9	5,590.7	3.2x	12.1x	10.7x	30.7x
EFX	Equifax Inc.	117.81	80.1%	14,151.8	16,584.3	4.9x	14.9x	14.0x	24.4x
FDS	FactSet Research Systems Inc.	199.42	91.7%	7,782.1	8,091.7	6.2x	18.9x	17.1x	31.8x
FICO	Fair Isaac Corporation	169.37	94.3%	5,093.5	5,663.1	6.0x	26.2x	20.6x	46.0x
FORR	Forrester Research, Inc.	41.45	86.8%	748.9	614.8	1.8x	17.6x	15.3x	49.9x
IT	Gartner, Inc.	117.62	82.7%	10,683.9	13,423.8	4.1x	35.1x	17.3x	NM
INWK	InnerWorkings, Inc.	9.05	75.2%	485.0	582.8	0.5x	12.3x	7.8x	25.9x
LQDT	Liquidity Services, Inc.	6.50	80.2%	207.6	110.8	0.4x	NM	NM	NM
MORN	Morningstar, Inc.	95.52	92.3%	4,059.4	3,886.1	4.3x	16.7x	NM	30.0x
RBA	Ritchie Bros. Auctioneers Incorpo- rated	31.47	89.5%	3,381.9	3,946.9	6.5x	20.2x	16.1x	45.4x
					Mean	4.1x	17.5x	15.1x	35.6x

[3] CSGP has been excluded from all mean multiple calculations; IT has been excluded from mean LTM EBITDA multiple calculation.



Ticker	Company Name	Stock Price	% of 52 Week High	Market Cap (\$mm)	Enterprise Value (\$mm)	Enterp	orise Val	ue to:	P/E
						LTM Revenue	ltm Ebitda	NTM EBITDA	
IT Consu	Iting ^[4]								
ACN	Accenture plc	153.50	92.7%	98,713.9	95,900.0	2.6x	15.9x	13.8x	27.0x
CTSH	Cognizant Technology Solutions Corporation	80.50	94.6%	47,338.1	43,155.1	2.9x	14.2x	12.5x	31.8x
CTG	Computer Task Group, Incorporated	8.19	95.0%	125.2	118.5	0.4x	19.7x	10.0x	163.8x
PRFT	Perficient, Inc.	22.92	94.3%	798.0	846.7	1.8x	15.9x	11.0x	41.7x
SNX	SYNNEX Corporation	118.40	83.4%	4,748.5	6,186.2	0.3x	9.0x	8.0x	18.0x
SYNT	Syntel, Inc.	25.53	92.1%	2,118.1	2,354.0	2.5x	9.5x	10.1x	12.8x
					Mean	1.8x	14.0x	10.9x	26.3x

Marketir	Marketing Services ^[5]										
ACXM	Acxiom Corporation	22.71	69.0%	1,786.5	1,838.5	2.0x	22.5x	9.5x	184.6x		
HHS	Harte Hanks, Inc.	9.16	61.0%	56.9	48.5	0.1x	11.7x	NM	NM		
VVI	Viad Corp	52.45	84.8%	1,071.2	1,247.1	1.0x	9.1x	8.1x	18.5x		
					Mean	1.0x	14.4x	8.8x	18.5x		

Professio	onal Staffing								
SWX: ADEN	Adecco Group AG	71.04	84.9%	11,781.0	13,008.4	0.4x	8.8x	8.3x	12.5x
AMN	AMN Healthcare Services, Inc.	56.75	93.3%	2,713.7	3,018.4	1.5x	12.3x	11.2x	21.2x
ASGN	ASGN Incorporated	81.88	95.1%	4,272.2	4,812.9	1.8x	17.0x	12.3x	27.6x
CCRN	Cross Country Healthcare, Inc.	11.11	73.6%	404.8	479.0	0.6x	12.2x	10.1x	11.0x
KELY.A	Kelly Services, Inc.	29.04	93.7%	1,115.9	1,093.6	0.2x	9.8x	8.5x	16.0x
KFRC	Kforce Inc.	27.05	92.2%	673.7	793.4	0.6x	10.4x	8.9x	20.8x
MAN	ManpowerGroup Inc.	115.10	84.1%	7,614.2	7,955.4	0.4x	8.8x	8.0x	14.3x
ENXTAM: RAND	Randstad NV	65.69	89.7%	12,013.1	13,646.9	0.5x	10.7x	9.1x	15.9x

[4] CTG has been excluded from mean P/E multiple calculation.[5] ACXM has been excluded from mean P/E multiple calculation.

Ticker	Company Name	Stock Price	% of 52 Week High	Market Cap (\$mm)	Enterprise Value (\$mm)	Enterr	orise Val	ue to:	P/E
Hold			riigii	(#1111)	(\$1111)	LTM Revenue	LTM EBITDA	NTM EBITDA	
RCMT	RCM Technologies, Inc.	5.77	76.9%	70.6	95.1	0.5x	14.0x	10.5x	34.4x
RECN	Resources Connection, Inc.	16.20	94.7%	508.3	500.0	0.8x	10.8x	10.5x	27.7x
RHI	Robert Half International Inc.	57.89	95.5%	7,071.6	6,777.7	1.3x	11.7x	11.0x	24.8x
STAF	Staffing 360 Solutions, Inc.	2.34	35.5%	9.1	71.0	0.4x	16.2x	6.1x	NM
TBI	TrueBlue, Inc.	25.90	87.8%	1,028.6	1,118.6	0.4x	9.0x	8.6x	19.3x
					Mean	0.7x	11.7x	9.5x	20.5x
Specialty	/ Consulting ^[6]								
CBZ	CBIZ, Inc.	18.25	92.9%	995.8	1,177.0	1.4x	13.1x	10.9x	19.8x
CRAI	CRA International, Inc.	52.29	98.6%	437.9	384.2	1.0x	15.1x	NM	58.8x
EXPO	Exponent, Inc.	78.65	96.9%	2,026.7	1,830.3	5.6x	23.4x	20.4x	51.4x
FCN	FTI Consulting, Inc.	48.41	95.3%	1,767.3	1,973.6	1.1x	10.6x	9.2x	17.6x
HURN	Huron Consulting Group Inc.	38.10	81.3%	818.8	1,144.9	1.6x	11.0x	12.6x	NM
MMS	MAXIMUS, Inc.	66.74	91.8%	4,353.0	4,174.7	1.7x	11.1x	10.7x	19.9x
NCI	Navigant Consulting, Inc.	19.24	78.6%	867.1	991.6	1.1x	7.9x	7.8x	12.4x
HCKT	The Hackett Group, Inc.	16.06	78.9%	469.7	471.2	1.8x	11.5x	9.3x	18.9x
					Mean	1.4x	13.0x	11.6x	28.4x
OVERAL	L BUSINESS SERVICES SECT	ſOR			Mean	1.9x	14.5x	11.7x	27.4x

Ticker	Company Name	Stock Price	% of 52 Week High	Market Cap (\$mm)	Enterprise Value (\$mm)	Enter	orise Val	ue to:	P/E
			. ng .	(¢mm)	(\$1111)	LTM Revenue	LTM EBITDA	NTM EBITDA	
RCMT	RCM Technologies, Inc.	5.77	76.9%	70.6	95.1	0.5x	14.0x	10.5x	34.4x
RECN	Resources Connection, Inc.	16.20	94.7%	508.3	500.0	0.8x	10.8x	10.5x	27.7x
RHI	Robert Half International Inc.	57.89	95.5%	7,071.6	6,777.7	1.3x	11.7x	11.0x	24.8x
STAF	Staffing 360 Solutions, Inc.	2.34	35.5%	9.1	71.0	0.4x	16.2x	6.1x	NM
TBI	TrueBlue, Inc.	25.90	87.8%	1,028.6	1,118.6	0.4x	9.0x	8.6x	19.3x
					Mean	0.7x	11.7x	9.5x	20.5x
Specialty	/ Consulting ^[6]								
CBZ	CBIZ, Inc.	18.25	92.9%	995.8	1,177.0	1.4x	13.1x	10.9x	19.8x
CRAI	CRA International, Inc.	52.29	98.6%	437.9	384.2	1.0x	15.1x	NM	58.8x
EXPO	Exponent, Inc.	78.65	96.9%	2,026.7	1,830.3	5.6x	23.4x	20.4x	51.4x
FCN	FTI Consulting, Inc.	48.41	95.3%	1,767.3	1,973.6	1.1x	10.6x	9.2x	17.6x
HURN	Huron Consulting Group Inc.	38.10	81.3%	818.8	1,144.9	1.6x	11.0x	12.6x	NM
MMS	MAXIMUS, Inc.	66.74	91.8%	4,353.0	4,174.7	1.7x	11.1x	10.7x	19.9x
NCI	Navigant Consulting, Inc.	19.24	78.6%	867.1	991.6	1.1x	7.9x	7.8x	12.4x
HCKT	The Hackett Group, Inc.	16.06	78.9%	469.7	471.2	1.8x	11.5x	9.3x	18.9x
					Mean	1.4x	13.0x	11.6x	28.4x
OVERAL	L BUSINESS SERVICES SECT	ſOR			Mean	1.9x	14.5x	11.7x	27.4x

[6] EXPO has been excluded from mean Revenue multiple calculation.





Notes

- Sources: Capital IQ, Bloomberg, company 10-K, 10-Q and 8-K SEC filings, annual reports, press releases, Bureau of Labor Statistics and others as indicated.
- Any public companies chosen for the "SCA Business Services Universe" are companies commonly used for industry information to show performance within a sector. They do not include all public companies that could be categorized within the sector and were not created as benchmarks; they do not imply benchmarking and do not constitute recommendations for a particular security and/or sector. The charts and graphs used in this report have been compiled by SOLIC Capital Advisors solely for purposes of illustration.

For further information regarding our Business Services, please contact: Edward R. Casas, Senior Managing Director, ecasas@soliccapital.com Gregory Hagood, Senior Managing Director, ghagood@soliccapital.com

To view all of quarterly industry reports or to make changes to your subscription(s), please go to www.soliccapital.com/SOLIConnect

SCA gathers its data from sources it considers reliable. However, it does not guarantee the accuracy or completeness of the information provided within this publication. Any opinions presented reflect the current judgment of the authors and are subject to change. SCA makes no warranties, expressed or implied, regarding the accuracy of this information or any opinions expressed by the authors. (Officers, directors and employees of SOLIC and its subsidiaries may have positions in the securities of the companies discussed.) This publication does not constitute a recommendation with respect to the securities of any company discussed herein, and it should not be construed as such. SCA or its affiliates may from time to time provide investment banking or related services to these companies. Like all SCA employees, the authors of this publication receive compensation that is affected by overall firm profitability.

©2018 SOLIC Capital Advisors, LLC. All rights reserved.

Investment banking, private placement, merger, acquisition and divestiture services offered through SOLIC Capital, LLC. Member FINRA/SIPC. SOLIC Capital Management, LLC is a Registered Investment Adviser in the State of Illinois. SOLIC is not a certified public accounting firm and does not provide audit, attest, or public accounting services.

About SOLIC

LEADERSHIP TEAM

Edward R. Casas Managing Partner and Senior Managing Director

Neil F. Luria Senior Managing Director

Gregory F. Hagood Senior Managing Director President of SOLIC Capital, LLC

> Robert E. Annas Senior Managing Director

Kim J. Brady Senior Managing Director

Matthew M. Caine Managing Director

George N. Koutsonicolis Managing Director

> Raoul Nowitz Managing Director

Matthew E. Rubin Managing Director SOLIC Capital Advisors, LLC ("SCA") is a leading specialty investment bank providing merger & acquisition, restructuring, capital placement and valuation advisory services to companies, lenders, institutional investors, the legal community and other creditor constituencies. SCA is a subsidiary of SOLIC Holdings, LLC which includes: SOLIC Capital Advisors (financial advisory), SOLIC Capital Partners (principal investing), SOLIC Capital, LLC (FINRA registered Broker/Dealer), and SOLIC Capital Management (asset management services).









SOLIC Capital | 4901 Vineland Road | Suite 120 | Orlando, Florida 32811 | (847) 583-1618 | www.soliccapital.com

©2018 SOLIC Capital. All rights reserved. Investment banking, private placement, merger, acquisition and divestiture services offered through SOLIC Capital, LLC. Member FINRA/SIPC. SOLIC Capital Management, LLC is a Registered Investment Adviser in the State of Illinois. SOLIC is not a certified public accounting firm and does not provide audit, attest or public accounting services.