

BUSINESS SERVICES

Quarterly Update Third Quarter 2016





Table Of Contents

Recent Representative Engagements

page 4

Market Overview

page **6**

Notable Industry Developments

page 10

Selected M&A Transactions By Sector

page 12

Valuation Metrics By Sector

page 20

Notes

page 24



Q3 2016 Highlights

November, 2016

For the third quarter of 2016, the SCA Business Services Index increased by 0.9% compared to an increase of 3.1% for the S&P 500. While the overall Business Services sector underperformed relative to the broader market, several sectors outperformed the S&P 500. In particular, marketing services stocks were up 19%, while professional staffing stocks were up 4.6% as concerns about slowing economic growth were mitigated during the quarter.

The third quarter of 2016 also witnessed significant acquisition activity from private equity firms investing in new platforms in the Business Services sector along with several high profile strategic acquisitions.

Notable merger and acquisition transactions during the quarter included:

- Randstad North America's acquisition of Monster Worldwide, Inc. (NYSE:MWW), a leading provider of online job boards, for \$429 million
- Accenture plc's (NYSE:ACN) acquisition of Kurt Salmon Associates for \$166 million
- Sentinel Capital Partners' acquisition of Revenew International, a provider
 of cost recovery and cost containment services
- Vista Equity Partners' acquisition of Regulatory DataCorp, Inc., a provider of risk and financial regulatory compliance data
- CIP Capital's investment in CARCO Group, Inc., a leading provider of tech-enabled and compliance-driven human capital management and risk management solutions
- Marlin Equity Partners' acquisition of Revenew, Inc., a leading provider and innovator of distributed marketing solutions
- New Heritage Capital's acquisition of The Execu|Search Group, a provider of recruitment, temporary staffing and workforce management solutions

We welcome your comments and hope that you find our SOLIConnect report informative.

Gragy F Hayord

Gregory Hagood Senior Managing Directorghagood@soliccapital.com

100

Edward R. Casas Senior Managing Director ecasas@soliccapital.com



Recent Representative Engagements *



^{*} Includes transactions led by the team of SOLIC professionals at predecessor firms

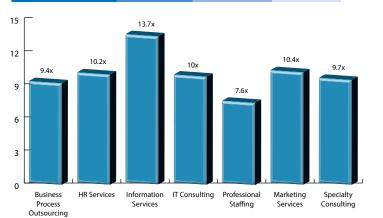
Page Left Intentionally Blank

Page 4 Page 5

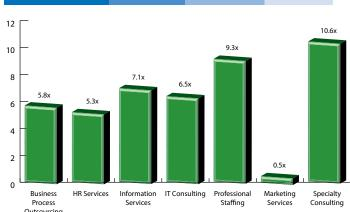


Market Overview

Enterprise Value to NTM EBITDA by SCA Sector

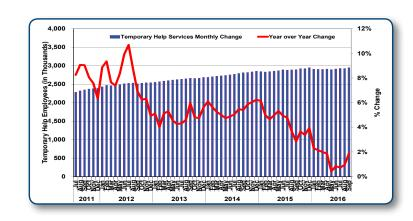


LTM Annual Revenue Growth by SCA Sector

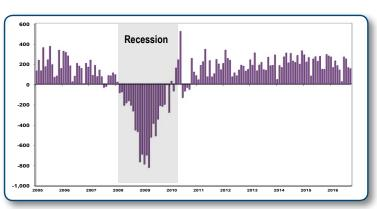


Transaction valuations remained strong, while both revenue multiples and EBITDA multiples trended slightly upward throughout Q3-16.

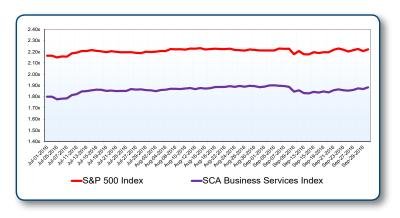
Temporary Help Services Trends



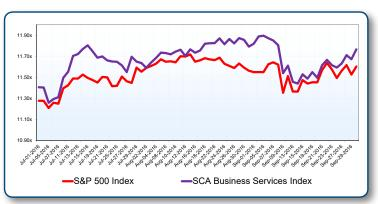
Net Change in U.S. Employment



SCA Business Services Universe vs. S&P 500 Total Enterprise Value / Revenue



SCA Business Services Universe vs. S&P 500 Total Enterprise Value / EBITDA



Page 6 Page 7

^{*} Please see pages 20-23 for SCA Business Services Universe and additional information in the "Notes" section at the end of this report

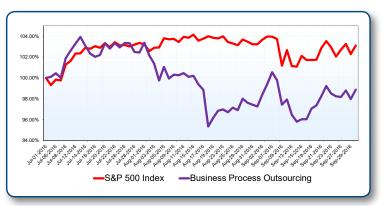


Sector Stock Performance (one year)

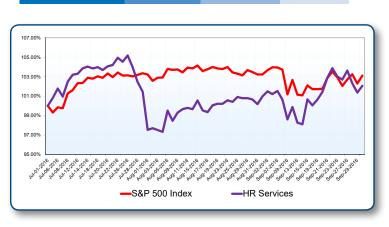
SCA Business Services Universe vs. S&P 500

105.00% 104.00% 102.00% 101

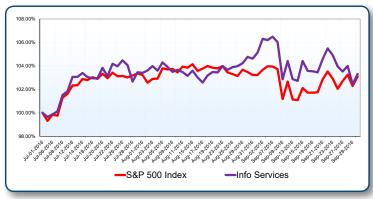
SCA Business Process
Outsourcing Sector vs. S&P 500



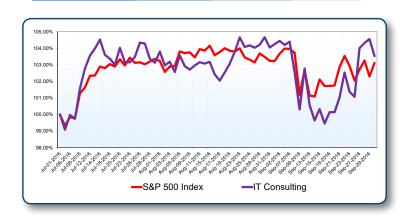
SCA HR Services Sector vs. S&P 500



SCA Information Services Sector vs. S&P 500



SCA IT Consulting Sector vs. S&P 500



SCA Professional Staffing Sector vs. S&P 500



SCA Marketing Services Sector vs. S&P 500



SCA Specialty Consulting Sector vs. S&P 500



^{*} Please see pages 20-23 for SCA Business Services Universe and additional information in the "Notes" section at the end of this report

Page 8 Page 9





Motable Industry Developments



Prospects for Small Business Sector Dim

A new report from the National Federation of Independent Business (NFIB) states that the NFIB Small Business Optimism Index dipped 0.03 points in September, a negligible decrease to 94.1, well below the 42-year average of 98. The Index uncertainty is high, expectations for better business conditions are low, and future business investments look weak. The data indicates that there will be no surge from the small business sector anytime soon and prospects for economic growth are cloudy at best. Inventory increases fell 7 points and capital spending decreased 2 points. The percent of owners planning capital outlays in the next 3 to 6 months fell 1 point to 27%. The average rate paid on short maturity loans rose 100 basis points to 6.2%.

Increase in S&P Information Technology Index

The Standard and Poor's Information Technology Index increased 12.44% during the third quarter of 2016, versus a 3.27% decrease in the second quarter of 2016. The Information Technology Index outperformed the S&P 500 index by 9.13% during the third guarter of 2016.

Total Nonfarm Payroll Employment Increases by 156,000 in September

Total nonfarm payroll employment, as reported by the Bureau of Labor Statistics, increased by 156,000 in September, a decrease from the past three-month average of 231,000 per month. In September, employment in leisure and hospitality increased by 30,000, health care and social assistance increased by 33,000, professional and business services increased by 67,000, and retail trade rose by 22,000.

Third Quarter 2016

Employment in Private Sector Increases

According to the ADP National Employment Report, private sector employment increased by 154,000 jobs from August to September. Goods-producing employment increased by 3,000 jobs in September. The construction industry gained 11,000 jobs in September, while manufacturing fell 6,000. Service-providing employment rose by 151,000 jobs in September, down from 183,000 in August. The ADP National Employment Report further indicates that professional/business services increased by 45,000 jobs in September, while trade/transportation/utilities grew by 15,000 jobs. The financial activities industry added 11,000 jobs in

Unemployment Rate Changes Little

The Bureau of Labor Statistics reported that job gains occurred in several industries, led by professional and business services, health care, leisure and hospitality, and retail trade. Mining employment remained unchanged. The unemployment rate was little changed at 5.0% in September, and the number of unemployed persons (7.9) million) remained stable.

Temporary Workers Penetration Rate Reaches

The percentage of temporary workers to total workers, called the "temporary penetration rate," is commonly used as a metric to track the staffing sector. The temporary penetration rate reached its highest level since December 2015 of 2.03% in September, according to the Bureau of Labor Statistics. The temporary penetration rate is significant, as small increases in this number have a large impact, amplifying growth as the broader labor market improves.

Page 10 Page 11



Selected M&A Transactions

Date	Target	Buyer	Enterprise Value (\$ mm)	Enterprise Value / Revenue	Enterprise Value / EBITDA			
Business Process Outsourcing								
09/14/16	Wells Fargo Global Fund Services, LLC	SS&C Technologies Holdings, Inc. (NasdaqGS:SSNC)	n/a	n/a	n/a			
Description:	SS&C Technologies Holdings, Inc. (NasdaqGS:SSNC) agreed to acquire Wells Fargo Global Fund Services, LLC, a provider of fund administration, middle-office, and operations services to alternative investment managers. Wells Fargo Global Fund Services, LLC was incorporated in 2003 and is based in New York.							
09/01/16	Integreon, Inc.	NewQuest Capital Partners	n/a	n/a	n/a			
Description:	NewQuest Capital Partners acquired Integreon, Inc. a provider of integrated legal, discovery, research, and business support solutions to professionals. Integreon, Inc. was founded in 1998 and is based in Los Angeles, California.							
08/01/16	Dun & Bradstreet, Domestic Businesses in Latin America Region	CB Alliance, Inc.	n/a	n/a	n/a			
Description:	CB Alliance, Inc. agreed to acquire Corporation (NYSE:DNB). The do analytics services.		_					
07/20/16	Revenew International, LLC	Sentinel Capital Partners, LLC	n/a	n/a	n/a			
Description:	Sentinel Capital Partners V, LP ma LLC, a provider of cost recovery a	• •	•					

Consulting Services

09/29/16	Promontory Financial Group, LLC	International Business Machines Corporation (NYSE:IBM)	n/a	n/a	n/a
Description:	International Business Machines a provider of strategy, risk manag on the financial services industry. Washington, DC.	ement, and regulatory compliand	ce consulting ser	vices that focus	primarily



	_							
Date	Target	Buyer	Enterprise Value (\$ mm)	Enterprise Value / Revenue	Enterprise Value / EBITDA			
09/22/16	Kurt Salmon US, Inc.	Accenture plc (NYSE:ACN)	\$127.0	1.8x	n/a			
Description:	Accenture plc (NYSE:ACN) entered into an agreement to acquire Kurt Salmon US, Inc., a management consulting service offering services in the areas of conceptual and strategic planning, master planning and predesign, activation and transition planning, and stabilization and optimization for health care organizations. Kurt Salmon US, Inc. was founded in 1935 and is based in New York.							
9/01/16	Philosophy IB, LLP	nilosophy IB, LLP Heidrick & Struggles, Inc. \$14.0 n/a						
Description:	consulting company offering procedevelopment, leadership and execution	a definitive agreement to acquire Pess optimization, change managen cutive coaching, process design ar LLP was founded in 2000 and is b	nent, talent ma nd employee e	nagement, prod ngagement, and	luct d project			
8/31/16	Regulatory DataCorp, Inc.	Vista Equity Partners	n/a	n/a	n/a			
Description:	provider of governance, risk, and	nanaged by Vista Equity Partners, a compliance solutions to Fortune 10 unded in 2002 and is headquartere	00 companies	across a range	of industries.			
7/15/16	INSYS Group Inc.	Luxoft Holding, Inc. (NYSE:LXFT)	\$71.4	n/a	n/a			
escription:	business and industry consulting, information management, financia	acquired INSYS Group, Inc., a probusiness intelligence and data was regulation, IT security, and quality and is based in Rochelle Park.	rehouse, digita y assurance ar	ıl marketing, ent	terprise			

HR Services

09/09/16	CARCO Group, Inc.	CIP Capital	n/a	n/a	n/a
	CIP Capital acquired an unk	nown stake in CARCO Group, Inc	c., a provider of humar	n resources sol	lutions,
Description:	investigative solutions and c	onsulting, and vehicle inspections	to large corporations	and business	entities.
	CARCO Group, Inc. was fou	inded in 1977 and is based in Holf	tsville, New York.		

Page 12



Date	Target	Buyer	Enterprise Value (\$ mm)	Enterprise Value / Revenue	Enterprise Value / EBITDA		
IT Servi	ces						
10/03/16	IMS Health Holdings, Inc. (NYSE:IMS)	Quintiles Transnational Holdings, Inc. (NYSE:Q)	\$13,548.5	4.3x	17.7x		
Quintiles Transnational Holdings Inc. (NYSE:Q) completed its acquisition of IMS Health Holdings, Inc. (NYSE:IMS), a provider of information and technology services to healthcare industry worldwide. IMS Health Holdings, Inc. was founded in 1954 and is headquartered in Danbury, Connecticut.							
09/26/16	DayNine Consulting, Inc.	Accenture plc (NYSE:ACN)	n/a	n/a	n/a		
Description:	Accenture plc (NYSE:ACN) entered into an agreement to acquire DayNine Consulting, Inc., a platform to deploy and optimize solutions for Workday, a provider of enterprise cloud applications for finance and human resources. DayNine Consulting, Inc. was founded in 2009 and is based in Pleasanton, California.						
09/19/16	Maverick Solutions, Inc.	GP Strategies Corp. (NYSE:GPX)	n/a	n/a	n/a		
Description:	of Oracle-related training service	PX) signed a definitive agreement to ses throughout the project lifecycle fo unded in 1999 and is based in Wake	or clients in the	U.S. and intern	•		
09/12/16	QualiTest Ltd.	Marlin Equity Partners, LLC	n/a	n/a	n/a		
Description:		ned a definitive agreement to acquirg services for large and small organizeld, Connecticut.		•			
07/29/16	DC&M Partners LLC	AMERI Holdings, Inc. (OTCPK:AMRH)	\$24.2	n/a	n/a		
Description:	• • • • • • • • • • • • • • • • • • • •	:AMRH) acquired DC&M Partners, L. services for customers in North Ame	•		•		

Target	Buyer	Enterprise Value (\$ mm)	Enterprise Value / Revenue	Enterprise Value / EBITDA
ng Services				
Freeman Public Relations, Inc.	Southard Communications, Inc.	n/a	n/a	n/a
· · · · · · · · · · · · · · · · · · ·	•		•	•
Clean Fun Promotional Marketing, Inc.	HALO Branded Solutions, Inc.	\$6.3	n/a	n/a
HALO Branded Solutions, Inc. ent assets of Clean Fun Promotional I company offering services ranging	Marketing, LLC, a promotional man	keting agency products to er	and promotional tertainment ma	al product rketing press
GovDelivery, Inc.	Vista Equity Partners III, LLC	\$153.0	n/a	n/a
a digital marketing platform for gor governments with citizens in order	vernment organizations worldwide to promote the usage of services	connecting na , enhance publ	tional, regional, ic awareness, a	and local nd increase
Sizmek, Inc.	Vector Capital	\$113.7	0.413x	8.51x
online ad campaign management	and distribution platform that provi	•	, ,	
The TDA Group	The Marketing Group Plc (OM:TMG)	\$4.6	1.2x	n/a
communications agency and custo	om publishing company providing	publishing serv	rices for printed	and web-
Accordant Media, LLC	AMNET Limited	n/a	n/a	n/a
•		•	•	U.S. and the
	Freeman Public Relations, Inc. Southard Communications, Inc. as campaign and public relations ser Totowa, New Jersey. Clean Fun Promotional Marketing, Inc. HALO Branded Solutions, Inc. ent assets of Clean Fun Promotional I company offering services ranging mailers. Clean Fun Promotional Marketing, Inc. Vista Equity Partners Management a digital marketing platform for gorgovernments with citizens in order the contributions and involvement is based in St. Paul, Minnesota. Sizmek, Inc. Vector Capital entered into a definionline ad campaign management Sizmek, Inc. is based in Austin, Terman The TDA Group The Marketing Group Plc (OM:TM communications agency and custo based magazines and newsletters Accordant Media, LLC AMNET Limited acquired Accordant	Freeman Public Relations, Inc. Southard Communications, Inc. Southard Communications, Inc. Southard Communications, Inc. agreed to acquire Freeman Public Relations, Totowa, New Jersey. Clean Fun Promotional Marketing, Inc. HALO Branded Solutions, Inc. entered into an asset purchase agree assets of Clean Fun Promotional Marketing, LLC, a promotional maccompany offering services ranging from custom overseas consumer mailers. Clean Fun Promotional Marketing, LLC was founded in 198 GovDelivery, Inc. Vista Equity Partners III, LLC Vista Equity Partners Management, LLC signed a definitive agreeme a digital marketing platform for government organizations worldwide governments with citizens in order to promote the usage of services the contributions and involvement of citizen communities. Govdelive is based in St. Paul, Minnesota. Sizmek, Inc. Vector Capital Vector Capital entered into a definitive agreement to acquire Sizmek online ad campaign management and distribution platform that provisizmek, Inc. is based in Austin, Texas. The TDA Group The Marketing Group Plc (OM:TMG) entered into an agreement to a communications agency and custom publishing company providing based magazines and newsletters. The TDA Group was founded in Accordant Media, LLC AMNET Limited AMNET Limited acquired Accordant Media, LLC, a media buying an	Freeman Public Relations, Inc. Southard Communications, Inc. Southard Communications, Inc. Southard Communications, Inc. Southard Communications, Inc. Southard Communications, Inc. agreed to acquire Freeman Public Relations, Inc. was found Totowa, New Jersey. Clean Fun Promotional Marketing, Inc. HALO Branded Solutions, Inc. entered into an asset purchase agreement to acquire assets of Clean Fun Promotional Marketing, LLC, a promotional marketing agency company offering services ranging from custom overseas consumer products to ermailers. Clean Fun Promotional Marketing, LLC was founded in 1982 and is based GovDelivery, Inc. Vista Equity Partners III, LLC \$153.0 Vista Equity Partners Management, LLC signed a definitive agreement to acquire a digital marketing platform for government organizations worldwide connecting na governments with citizens in order to promote the usage of services, enhance published contributions and involvement of citizen communities. Govdelivery Holdings, In is based in St. Paul, Minnesota. Sizmek, Inc. Vector Capital \$113.7 Vector Capital entered into a definitive agreement to acquire Sizmek, Inc. (Nasdaqonline ad campaign management and distribution platform that provides online advisizmek, Inc. is based in Austin, Texas. The TDA Group The Marketing Group Plc (OM:TMG) entered into an agreement to acquire The TD communications agency and custom publishing company providing publishing serv based magazines and newsletters. The TDA Group was founded in 1987 and is back accordant Media, LLC AMNET Limited AMNET Limited acquired Accordant Media, LLC, a media buying and optimization	Target Buyer Value (\$ mm) Value (\$ mm) Revenue 18 Services Freeman Public Relations, Inc. Southard Communications, Inc. agreed to acquire Freeman Public Relations, Inc., a provider of ma campaign and public relations services. Freeman Public Relations, Inc. was founded in 1986 and Totowa, New Jersey. Clean Fun Promotional Marketing, Inc. HALO Branded Solutions, Inc. \$6.3 n/a Marketing, Inc. HALO Branded Solutions, Inc. entered into an asset purchase agreement to acquire substantially a assets of Clean Fun Promotional Marketing, LLC, a promotional marketing agency and promotional company offering services ranging from custom overseas consumer products to entertainment ma mailers. Clean Fun Promotional Marketing, LLC was founded in 1982 and is based in Costa Mesa GovDelivery, Inc. Vista Equity Partners III, LLC \$153.0 n/a Vista Equity Partners Management, LLC signed a definitive agreement to acquire Govdelivery Hole a digital marketing platform for government organizations worldwide connecting national, regional, governments with citizens in order to promote the usage of services, enhance public awareness, a the contributions and involvement of citizen communities. Govdelivery Holdings, Inc. was founded is based in St. Paul, Minnesota. Sizmek, Inc. Vector Capital \$113.7 0.413x Vector Capital entered into a definitive agreement to acquire Sizmek, Inc. (NasdaqGS: SZMK) an ponline ad campaign management and distribution platform that provides online advertising services Sizmek, Inc. is based in Austin, Texas. The TDA Group (M:TMG) entered into an agreement to acquire The TDA Group, a maracommunications agency and custom publishing company providing publishing services for printed based magazines and newsletters. The TDA Group was founded in 1987 and is based in Los Alto

Page 14 Page 15



Date	Target	Buyer	Enterprise Value (\$ mm)	Enterprise Value / Revenue	Enterprise Value / EBITDA		
09/01/16	Acxiom Impact	Zeta Interactive Corporation	\$22.0	n/a	n/a		
Description:	driven, one-to-one email, and o	nteractive Corporation entered into a definitive agreement to acquire Acxiom Impact, a provider of data- , one-to-one email, and cross-channel marketing solutions for enterprise marketers globally. Acxiom t was founded in 1996 and is based in Little Rock, Arkansas.					
08/23/16	Lane PR	Finn Partners, Inc.	n/a	n/a	n/a		
Description:	lifestyle, food and beverage, tra	o an agreement to acquire Lane PR, a avel and hospitality, financial service, s headquartered in Portland, Oregon.	and technology				
08/22/16	AuthX Consulting, LLC	Create Digital, Inc.	n/a	n/a	n/a		
Description:	<u> </u>	tter of intent to acquire AuthX Consult connects content management reposi sed in Richmond, Virginia.	•		•		
08/16/16	TouchCommerce, Inc.	Nuance Communications, Inc. (NasdaqGS:NUAN)	\$215.1	n/a	n/a		
Description:	Inc., a provider of pay-for-perfo	(NasdaqGS:NUAN) signed a definitive ormance online conversion marketing amerce, Inc. was founded in 1999 and	solutions for or	nline customers	in the U.S.		
08/08/16	Merkle, Inc.	Dentsu Aegis Network Ltd.	n/a	n/a	n/a		
Description:	performance marketing agency customer relationship manager	ned a definitive agreement to acquire y, providing customer relationship man ment (CRM) framework for organization ograms across mass, direct, and digital a, Maryland.	rketing solution ons to apply qu	s through a cor antitative comr	nnected nunication		
08/02/16	The Garfield Group, Inc.	Output Services Group, Inc.	n/a	n/a	n/a		
Description:	the areas of strategy, branding	greed to acquire The Garfield Group, a , public relations, digital, design, adve ed in 1990 and is based in Newtown,	ertising, social,	content, and m			
08/01/16	activate.digital	Element 84, Inc.	n/a	n/a	n/a		
Description:		definitive agreement to acquire activities igital was founded in 1993 and is bas	•		esign and		

Date	Target	Buyer	Enterprise Value (\$ mm)	Enterprise Value / Revenue	Enterprise Value / EBITDA		
07/28/16	Dominion Marine Media, LLC	Apax Partners, LLP	n/a	n/a	n/a		
Description:	Apax Partners, LLP signed a definitive agreement to acquire Dominion Marine Media, LLC, a provider of web services, portal advertising, and marketing solutions to the recreational marine industry. Dominion Marine Media, LLC is based in Norfolk, Virginia.						
07/20/16	Mastermind Involvement Marketing, LLC	SharkReach, Inc. (OTCPK:SHRK)	\$16.4	n/a	n/a		
Description:	SharkReach Inc. (OTCPK:SHRK Marketing, LLC, a marketing age up-sell, retention, and advocacy,) entered into a definitive agreemer ncy offering involvement marketing as well as drives brand considerati ent Marketing, LLC was founded in	services that on, brand trial,	drive acquisition brand loyalty, a	, cross-sell, nd brand		
07/20/16	Revenew, Inc.	Marlin Equity Partners, LLC	n/a	n/a	n/a		
Description:		ired Revenew, Inc. a provider of a forands and their channel partners to Chicago, Illinois.	_				
07/19/16	Premier Companies, Inc.	HGGC, LLC & Integrity Marketing Group, LLC	n/a	n/a	n/a		
Description:	Companies, Inc., an insurance m	Group, LLC, Mike Wingate and Ton arketing services company that pro Companies, Inc. was founded in 19	vides support,	training, and in	surance		
07/19/16	Synergistics Research Corporation	Research Horizons, LLC	n/a	n/a	n/a		
Description:	Research Horizons, LLC agreed small business marketing research	Research Horizons, LLC agreed to acquire Synergistics Research Corporation, a provider of consumer and small business marketing research intelligence for the financial services industry. Synergistics Research Corporation was founded in 1981 and is based in Atlanta, Georgia.					
07/18/16	TJ Studio	Paul Bunyan Rural Telephone Cooperative	n/a	n/a	n/a		
Description:	graphic design, web developmen	opperative entered into an agreeme t and design, computer service, ma nd is based in Bemidji, Minnesota.	•	•			

Page 16 Page 17



Date	Target	Buyer	Enterprise Value (\$ mm)	Enterprise Value / Revenue	Enterprise Value / EBITDA	
Professi	onal Staffing					
10/03/16	MSI International, Inc.	CorTech, LLC	n/a	n/a	n/a	
Description:	•	s of MSI International, Inc., a globa national, Inc. was founded in 1968	•			
09/26/16	Therastaff, Inc.	Therapy Staff, LLC	n/a	n/a	n/a	
Description:		reement to acquire Therastaff, Inc., . Therastaff, Inc. was founded in 19	•		•	
09/01/16	Regal Personnel, Inc.	Workway, Inc.	n/a	n/a	n/a	
Description:	Workway, Inc. announced a merg services. Regal Personnel, Inc. i	ger with Regal Personnel, Inc., a pros s based in Dallas, Texas.	ovider of direct	hire and execu	tive search	
08/09/16	Monster Worldwide, Inc. (NYSE:MWW)	Randstad North America, LP	\$382.8	.6x	5.1x	
Description:		eed to acquire Monster Worldwide, uitment solutions worldwide. Mons Massachusetts.	•	• •		
07/20/16	Drake Staffing, LLC	The Service Companies, Inc.	n/a	n/a	n/a	
Description:	The Service Companies, Inc. acquired Drake Staffing, LLC, a provider of staffing services to the hospitality sector. Drake Staffing, LLC is based in Atlanta, Georgia.					

Specialty Consulting

O7/26/16 Greentech Media, Inc. Wood Mackenzie Ltd \$37.0 n/a n/a

Wood Mackenzie Ltd signed a definitive agreement to acquire Greentech Media, Inc., a provider of consulting and information services for next-generation electricity systems. Greentech Media, Inc. was founded in 2007 and is based in Boston, Massachusetts.

Date	Target	Buyer	Enterprise Value (\$ mm)	Enterprise Value / Revenue	Enterprise Value / EBITDA	
07/22/16	Invoyent, LLC	West Monroe Partners, LLC	\$9.0	n/a	n/a	
Description:	West Monroe Partners, LLC acquired Invoyent, a health insurance consulting company that provides advise and solution delivery services to large and small insurers, and software intermediaries across commercial and Blues organizations in the U.S. Invoyent, LLC founded in 1995 and is based in Chicago, Illinois.					
07/12/16	Kurt Salmon US Inc., Healthcare Consulting Business	ECG Management Consultants, Inc.	\$13.0	n/a	n/a	
Description:	•	nc. entered into an agreement to a thcare consulting business is locat	•	thcare consultir	ng business	
07/01/16	AmSpec Services, LLC	Olympus Partners	n/a	n/a	n/a	
Description:	Olympus Partners through Olympus Growth Fund VI, L.P. acquired AmSpec Services, LLC, a provider of inspection and testing services to oil and petrochemicals, additives, and tank calibration sectors in the U.S internationally. AmSpec Services, LLC was founded in 1986 and is headquartered in Cranbury, New Jerse					

Page 18 Page 19



Waluation Metrics by Sector

Ticker	Company Name	Stock Price	% of 52 Week High	Market Cap (\$mm)	Enterprise Value (\$mm)	Enterp	orise Val	ue to:	P/E
						LTM Revenue	LTM EBITDA	NTM EBITDA	
Business	Process Outsourcing ¹								
CVG	Convergys Corporation	30.42	98.4%	2,917.5	2,972.9	1.0x	7.7x	7.3x	17.9x
EXLS	Exlservice Holdings, Inc.	49.84	91.0%	1,669.6	1,514.6	2.3x	14.5x	11.8x	28.3x
G	Genpact Limited	23.95	84.0%	4,964.7	5,379.2	2.1x	13.8x	11.8x	20.1x
IRM	Iron Mountain Incorporated	37.53	90.4%	9,879.7	15,883.3	5.1x	16.8x	12.9x	108.6x
PRGX	PRGX Global, Inc.	4.71	81.1%	103.2	88.0	0.7x	8.6x	5.1x	59.7x
PRSC	Providence Service Corp.	48.63	85.4%	705.1	1,020.8	0.6x	10.6x	9.7x	NM
SRT	StarTek, Inc.	6.22	97.2%	97.9	130.2	0.4x	14.3x	8.0x	NM
SYKE	Sykes Enterprises, Incorporated	28.13	85.2%	1,189.6	1,188.4	0.9x	7.8x	6.9x	18.7x
TTEC	TeleTech Holdings Inc.	28.99	94.3%	1,369.6	1,456.7	1.1x	9.6x	8.3x	27.6x
WNS	WNS (Holdings) Ltd.	29.95	87.1%	1,522.0	1,375.5	2.4x	13.9x	12.1x	27.0x
					Mean	1.3x	11.8x	9.4x	23.3x
HR Servi	ces ²								
IODS	51ich Inc	33 30	0/1/10/	1 095 /	1 250 1	1 2v	1/1 Ov	10 6v	22 8v

HR Serv	vices ²								
JOBS	51job Inc.	33.38	94.1%	1,985.4	1,358.1	4.2x	14.2x	10.6x	22.8x
ADP	Automatic Data Processing, Inc.	88.20	91.9%	40,075.9	38,869.0	3.3x	15.3x	14.6x	27.1x
BBSI	Barrett Business Services Inc.	49.61	93.6%	359.4	371.2	0.5x	10.8x	NM	15.9x
DHX	DHI Group, Inc.	7.89	75.3%	395.2	463.3	1.9x	8.3x	6.7x	NM
NSP	Insperity, Inc.	72.64	88.4%	1,554.2	1,385.1	0.5x	12.3x	9.0x	27.4x
MWW	Monster Worldwide, Inc.	3.61	46.6%	321.5	401.5	0.6x	5.3x	5.4x	NM
PAYX	Paychex, Inc.	57.87	93.5%	20,931.6	20,485.2	6.8x	15.9x	14.8x	27.4x
					Mean	1.8x	11.7x	10.2x	24.1x

^[1] IRM is excluded from the mean EV / LTM Revenue multiple and IRM and PRGX are excluded from the P/E multiple calculations.
[2] PAYX is excluded from the mean EV / LTM Revenue multiple calculation.





Ticker	Company Name	Stock Price	% of 52 Week High	Market Cap (\$mm)	Enterprise Value (\$mm)	Enterprise Value to:			P/E
						LTM Revenue	LTM EBITDA	NTM EBITDA	
Informati	on Services³								
ABCO	The Advisory Board Company	44.74	81.6%	1,801.4	2,356.8	2.9x	20.5x	11.9x	NM
SCOR	comScore, Inc.	30.66	59.7%	1,753.0	1,639.1	4.4x	44.1x	13.5x	NM
CPRT	Copart, Inc.	53.56	97.6%	6,114.5	6,599.1	5.2x	14.8x	12.9x	24.2x
CEB	CEB Inc.	54.47	69.6%	1,754.2	2,492.5	2.6x	12.3x	9.6x	28.7x
CSGP	CoStar Group Inc.	216.53	96.3%	7,059.5	6,930.9	8.8x	40.6x	24.4x	139.6x
DNB	The Dun & Bradstreet Corporation	136.62	96.5%	4,960.3	6,329.9	3.8x	16.0x	12.3x	27.1x
EFX	Equifax Inc.	134.58	98.3%	16,060.1	18,951.4	6.6x	19.4x	16.1x	35.0x
FDS	FactSet Research Systems Inc.	162.10	88.5%	6,484.0	6,531.4	5.8x	16.8x	15.2x	19.8x
FICO	Fair Isaac Corporation	124.59	93.7%	3,844.2	4,327.0	4.9x	20.3x	19.2x	36.5x
FORR	Forrester Research Inc.	38.90	92.6%	702.5	576.0	1.8x	16.7x	14.0x	45.7x
IT	Gartner Inc.	88.45	85.9%	7,307.9	7,709.1	3.3x	20.0x	15.7x	40.3x
INWK	InnerWorkings Inc.	9.42	93.5%	506.4	586.3	0.5x	14.1x	9.1x	NM
LQDT	Liquidity Services, Inc.	11.24	99.9%	345.5	215.7	0.7x	NM	186.6x	NM
MORN	Morningstar Inc.	79.27	88.6%	3,413.3	3,242.4	4.1x	12.9x	12.1x	26.3x
RBA	Ritchie Bros. Auctioneers Incorporated	35.07	95.3%	3,739.3	3,746.9	7.0x	18.6x	16.0x	27.5x
					Mean	2.9x	16.9x	13.7x	28.1x

^[3] CPRT, EFX, FDS and RBA are excluded from mean EV / LTM Revenue calculations. SCOR is excluded from the EV / LTM EBITDA calculation. LQDT is excluded from the EV / NTM EBITDA calculation. FORR and IT are excluded from the P/E Multiple calculations. CSGP is excluded from all mean calculations.

Page 20 Page 21



Ticker	Company Name	Stock Price	% of 52 Week High	Market Cap (\$mm)	Enterprise Value (\$mm)	LTM	orise Val	NTM	P/E
IT Consu	ulting					Revenue	EBITDA	EBITDA	
ACN	Accenture plc	122.17	97.8%	76,056.0	71,808.8	2.2x	13.0x	12.1x	18.9x
CBR	Ciber, Inc.	1.15	29.5%	93.4	123.0	0.2x	NM	NM	NM
CTSH	Cognizant Technology Solutions Corporation	47.71	68.4%	28,957.1	25,384.7	2.0x	9.8x	8.6x	19.2x
CTG	Computer Task Group Inc.	4.70	60.9%	76.9	70.7	0.2x	6.0x	10.3x	NM
DST	DST Systems Inc.	117.92	91.7%	3,846.6	4,506.6	1.6x	10.0x	12.2x	16.8x
PRFT	Perficient Inc.	20.15	88.9%	727.5	754.0	1.6x	12.7x	9.1x	26.9x
SNX	SYNNEX Corp.	114.11	96.1%	4,537.5	5,115.7	0.4x	10.7x	9.3x	21.5x
SYNT	Syntel, Inc.	41.91	82.3%	3,520.6	2,519.8	2.5x	8.6x	8.7x	13.4x
					Mean	1.3x	10.1x	10.0x	19.5x
Marketin	ig Services ⁴								
ACXM	Acxiom Corporation	26.65	97.8%	2,063.0	2,095.3	2.4x	24.5x	13.7x	NM
HHS	Harte-Hanks Inc.	1.62	37.2%	99.6	156.5	0.3x	8.9x	0.0x	NM
VVI	Viad Corp	36.87	97.4%	747.9	860.2	0.8x	11.7x	7.1x	38.0x
					Mean	1.2x	10.3x	10.4x	38.0x
Professi	onal Staffing⁵								
SWX: ADEN	Adecco Group AG	54.70	72.8%	9,362.2	10,892.6	0.4x	8.4x	8.3x	NM
AHS	AMN Healthcare Services Inc.	31.87	70.8%	1,531.3	1,936.4	1.1x	9.8x	8.0x	14.8x
CDI	CDI Corp.	5.67	60.4%	105.5	126.7	0.1x	NM	NM	NM
CCRN	Cross Country Healthcare, Inc.	11.78	62.8%	388.6	458.6	0.6x	11.5x	9.3x	NM
KELY.A	Kelly Services, Inc.	19.22	91.6%	728.0	721.6	0.1x	7.7x	6.7x	11.8x
KFRC	Kforce Inc.	20.49	71.0%	536.7	635.4	0.5x	7.9x	8.6x	13.9x
MAN	ManpowerGroup Inc.	72.26	77.4%	4,952.1	5,331.0	0.3x	6.5x	6.6x	12.4x
ASGN	On Assignment Inc.	36.29	71.2%	1,936.0	2,593.2	1.1x	10.1x	8.5x	22.2x

Ticker	Company Name	Stock Price	% of 52 Week High	Market Cap (\$mm)	Enterprise Value (\$mm)	Enterprise Value to:		ue to:	P/E
						LTM Revenue	LTM EBITDA	NTM EBITDA	
ENXTAM: RAND	Randstad Holding NV	40.55	67.9%	7,415.1	8,057.0	0.4x	8.8x	8.1x	13.0x
RCMT	RCM Technologies Inc.	6.63	98.9%	81.5	96.2	0.5x	10.4x	0.0x	14.3x
RECN	Resources Connection, Inc.	14.94	79.9%	540.1	424.1	0.7x	7.3x	7.5x	18.4x
RHI	Robert Half International Inc.	37.86	70.1%	4,849.7	4,612.1	0.9x	7.2x	7.0x	13.6x
STAF	Staffing 360 Solutions, Inc.	1.36	20.1%	10.2	34.8	0.2x	NM	6.0x	NM
TBI	TrueBlue, Inc.	22.66	74.9%	932.8	1,061.4	0.4x	7.1x	6.8x	NM
. – .									
					Mean	0.5x	8.6x	7.6x	14.9x
					Mean	0.5x	8.6x	7.6x	14.9x
	/ Consulting				Mean	0.5x	8.6x	7.6x	14.9x
	/ Consulting CBIZ, Inc.	11.19	94.7%	587.5	Mean 815.6	0.5x 1.1x	9.0x	7.6x 8.2x	14.9x 15.4x
Specialty		11.19 26.59	94.7%	587.5 217.6					
Specialty CBZ	CBIZ, Inc.				815.6	1.1x	9.0x	8.2x	15.4x
Specialty CBZ CRAI	CBIZ, Inc. CRA International Inc.	26.59	84.9%	217.6	815.6 206.1	1.1x 0.7x	9.0x 8.6x	8.2x 3.8x	15.4x 26.0x
Specialty CBZ CRAI EXPO	CBIZ, Inc. CRA International Inc. Exponent Inc.	26.59 51.06	84.9% 85.5%	217.6 1,326.8	815.6 206.1 1,164.7	1.1x 0.7x 3.9x	9.0x 8.6x 16.1x	8.2x 3.8x 16.7x	15.4x 26.0x 29.2x
Specialty CBZ CRAI EXPO FCN	CBIZ, Inc. CRA International Inc. Exponent Inc. FTI Consulting, Inc.	26.59 51.06 44.56	84.9% 85.5% 96.9%	217.6 1,326.8 1,811.8	815.6 206.1 1,164.7 2,124.3	1.1x 0.7x 3.9x 1.2x	9.0x 8.6x 16.1x 10.1x	8.2x 3.8x 16.7x 9.7x	15.4x 26.0x 29.2x 24.0x
Specialty CBZ CRAI EXPO FCN HURN	CBIZ, Inc. CRA International Inc. Exponent Inc. FTI Consulting, Inc. Huron Consulting Group Inc.	26.59 51.06 44.56 59.76	84.9% 85.5% 96.9% 91.9%	217.6 1,326.8 1,811.8 1,245.9	815.6 206.1 1,164.7 2,124.3 1,574.2	1.1x 0.7x 3.9x 1.2x 2.2x	9.0x 8.6x 16.1x 10.1x 9.8x	8.2x 3.8x 16.7x 9.7x 10.7x	15.4x 26.0x 29.2x 24.0x 18.9x
Specialty CBZ CRAI EXPO FCN HURN MMS	CBIZ, Inc. CRA International Inc. Exponent Inc. FTI Consulting, Inc. Huron Consulting Group Inc. MAXIMUS, Inc.	26.59 51.06 44.56 59.76 56.56	84.9% 85.5% 96.9% 91.9% 81.0%	217.6 1,326.8 1,811.8 1,245.9 3,670.3	815.6 206.1 1,164.7 2,124.3 1,574.2 3,834.3	1.1x 0.7x 3.9x 1.2x 2.2x 1.6x	9.0x 8.6x 16.1x 10.1x 9.8x 12.2x	8.2x 3.8x 16.7x 9.7x 10.7x 9.7x	15.4x 26.0x 29.2x 24.0x 18.9x 23.1x
Specialty CBZ CRAI EXPO FCN HURN MMS NCI	CBIZ, Inc. CRA International Inc. Exponent Inc. FTI Consulting, Inc. Huron Consulting Group Inc. MAXIMUS, Inc. Navigant Consulting Inc.	26.59 51.06 44.56 59.76 56.56 20.22	84.9% 85.5% 96.9% 91.9% 81.0% 98.3%	217.6 1,326.8 1,811.8 1,245.9 3,670.3 958.4	815.6 206.1 1,164.7 2,124.3 1,574.2 3,834.3 1,144.9	1.1x 0.7x 3.9x 1.2x 2.2x 1.6x 1.3x	9.0x 8.6x 16.1x 10.1x 9.8x 12.2x 8.8x	8.2x 3.8x 16.7x 9.7x 10.7x 9.7x 8.4x	15.4x 26.0x 29.2x 24.0x 18.9x 23.1x 18.1x

Page 22 Page 23

^[4] ACXM is excluded from the EV / LTM EBITDA calculation. HHS is excluded from the EV / NTM EBITDA calculation.
[5] RCMT is excluded from the EV / NTM EBITDA calculation.





Notes

- Sources: Capital IQ, Bloomberg, company 10-K, 10-Q and 8-K SEC filings, annual reports, press releases, Bureau of Labor Statistics and others as indicated.
- Any public companies chosen for the "SCA Business Services Universe" are companies commonly used for industry information to show performance within a sector. They do not include all public companies that could be categorized within the sector and were not created as benchmarks; they do not imply benchmarking and do not constitute recommendations for a particular security and/or sector. The charts and graphs used in this report have been compiled by SOLIC Capital Advisors solely for purposes of illustration.

For further information regarding our Business Services, please contact: Edward R. Casas, Senior Managing Director, ecasas@soliccapital.com Gregory Hagood, Senior Managing Director, ghagood@soliccapital.com

To view all of quarterly industry reports or to make changes to your subscription(s), please go to www.soliccapital.com/SOLIConnect

SCA gathers its data from sources it considers reliable. However, it does not guarantee the accuracy or completeness of the information provided within this publication. Any opinions presented reflect the current judgment of the authors and are subject to change. SCA makes no warranties, expressed or implied, regarding the accuracy of this information or any opinions expressed by the authors. (Officers, directors and employees of SOLIC and its subsidiaries may have positions in the securities of the companies discussed.) This publication does not constitute a recommendation with respect to the securities of any company discussed herein, and it should not be construed as such. SCA or its affiliates may from time to time provide investment banking or related services to these companies. Like all SCA employees, the authors of this publication receive compensation that is affected by overall firm profitability.

©2016 SOLIC Capital Advisors, LLC. All rights reserved.

Investment banking, private placement, merger, acquisition and divestiture services offered through SOLIC Capital, LLC. Member FINRA/SIPC. SOLIC Capital Management, LLC is an SEC Registered Investment Adviser. SOLIC is not a certified public accounting firm and does not provide audit, attest, or public accounting services.

About SOLIC

LEADERSHIP TEAM

Edward R. Casas Managing Partner and Senior Managing Director

Neil F. LuriaSenior Managing Director

Gregory F. Hagood Senior Managing Director President of SOLIC Capital, LLC

Robert E. Annas Senior Managing Director

Kim J. Brady Senior Managing Director

Matthew M. Caine Managing Director

George N. Koutsonicolis
Managing Director

Raoul Nowitz
Managing Director

Matthew E. Rubin Managing Director SOLIC Capital Advisors, LLC ("SCA") is a leading specialty investment bank providing merger & acquisition, restructuring, capital placement and valuation advisory services to companies, lenders, institutional investors, the legal community and other creditor constituencies. SCA is a subsidiary of SOLIC Holdings, LLC which includes: SOLIC Capital Advisors (financial advisory), SOLIC Capital Partners (principal investing), SOLIC Capital, LLC (FINRA registered Broker/Dealer), and SOLIC Capital Management (asset management services).







Page 24 Page 25

